

Principles of **Economics**

THIRTEENTH EDITION



Principles of **Economics**

Karl E. Case

Wellesley College

Ray C. Fair

Yale University

Sharon M. Oster

Yale University

THIRTEENTH EDITION



Vice President, Business, Economics, and UK

Courseware: Donna Battista

Director of Portfolio Management: Adrienne

D'Ambrosio

Specialist Portfolio Manager: David Alexander

Editorial Assistant: Nicole Nedwidek

Vice President, Product Marketing: Roxanne McCarley

Senior Product Marketer: Carlie Marvel

Product Marketing Assistant: Marianela Silvestri Manager of Field Marketing, Business Publishing:

Adam Goldstein

Field Marketing Manager: Ashley Bryan

 $\label{thm:condition} \mbox{Vice President, Production and Digital Studio, Arts}$

and Business: Etain O'Dea

Director, Production and Digital Studio, Business

and Economics: Ashley Santora

Managing Producer, Business: Alison Kalil

Content Producer: Carolyn Philips

Operations Specialist: Carol Melville

Design Lead: Kathryn Foot

Manager, Learning Tools: Brian Surette

Senior Learning Tools Strategist: Emily Biberger

Managing Producer, Digital Studio and GLP: James Bateman

Managing Producer, Digital Studio: Diane Lombardo

Digital Studio Producer: Melissa Honig **Digital Studio Producer:** Alana Coles

Digital Content Team Lead: Noel Lotz

Digital Content Project Lead: Noel Lotz

Full Service Project Management: Jennifer Gavigan,

Integra Software Services

Interior Design: Integra Software Services, Inc.

Cover Design: Integra Software Services, Inc.

Cover Art: Integra Software Services, Inc.

Printer/Binder: LSC Communications, Inc./Kendallville

Offset

Cover Printer: LSC Communications, Inc./Kendallville

Offset

Copyright © 2020, 2017, 2014 by Pearson Education, Inc. or its affiliates. All Rights Reserved. Manufactured in the United States of America. This publication is protected by copyright, and permission should be obtained from the publisher prior to any prohibited reproduction, storage in a retrieval system, or transmission in any form or by any means, electronic, mechanical, photocopying, recording, or otherwise. For information regarding permissions, request forms, and the appropriate contacts within the Pearson Education Global Rights and Permissions department, please visit www.pearsoned.com/permissions/.

Acknowledgments of third-party content appear on page 779, which constitutes an extension of this copyright page.

PEARSON, ALWAYS LEARNING, and MYLAB are exclusive trademarks owned by Pearson Education, Inc. or its affiliates in the U.S. and/or other countries.

Unless otherwise indicated herein, any third-party trademarks, logos, or icons that may appear in this work are the property of their respective owners, and any references to third-party trademarks, logos, icons, or other trade dress are for demonstrative or descriptive purposes only. Such references are not intended to imply any sponsorship, endorsement, authorization, or promotion of Pearson's products by the owners of such marks, or any relationship between the owner and Pearson Education, Inc., or its affiliates, authors, licensees, or distributors.

Library of Congress Cataloging-in-Publication Data

Names: Case, Karl E., author. | Fair, Ray C., author. | Oster, Sharon M., author.

Title: Principles of economics / [Karl E. Case, Ray C. Fair, Sharon M. Oster].

Description: [13th edition]. | Upper Saddle River, NJ: Pearson, [2019] |

Includes index.

Identifiers: LCCN 2018018204 | ISBN 9780135161104 (hardcover)

Subjects: LCSH: Economics.

Classification: LCC HB171.5 .C3123 2019 | DDC 330--dc23 LC record available at https://lccn.loc.gov/2018018204

10987654321



ISBN 10: 0-13-516110-X ISBN 13: 978-0-13-516110-4

This edition is dec some 30 years ag	licated to Chip Case, a wo o, and he served as an ins	onderful colleague an spiration to study ecc	d friend. He was the i nomics for thousand	nspiration for this textl s of students.

About the Authors



Karl E. Case, who passed away in July, 2016, was a Professor of Economics Emeritus at Wellesley College where he taught for 34 years, serving several tours of duty as Department Chair. He was a Senior Fellow at the Joint Center for Housing Studies at Harvard University and a founding partner in the real estate research firm of Fiserv Case Shiller Weiss, which produces the S&P Case-Shiller Index of home prices. He served as a member of the Index Advisory Committee of Standard and Poor's, and on the Academic Advisory Board of the Federal Reserve Bank of Boston.

Professor Case received his B.A. from Miami University in 1968, spent three years on active duty in the Army, and received his Ph.D. in Economics from Harvard University in 1976.

Professor Case's research was in the areas of real estate, housing, and public finance. He authored or coauthored five books, including *Principles of Economics, Economics and Tax Policy*, and *Property Taxation: The Need for Reform*, and published numerous articles in professional journals, focused on real estate markets and prices.

Chip, as he was known to his many friends and colleagues, contributed to this textbook throughout its many editions. In his honor and with respect for his substantial contributions to the text and the discipline of economics, his co-authors plan to keep his name on the text for all future editions.



Ray C. Fair is Professor of Economics at Yale University. He is a member of the Cowles Foundation at Yale and a Fellow of the Econometric Society. He received a B.A. in Economics from Fresno State College in 1964 and a Ph.D. in Economics from MIT in 1968. He taught at Princeton University from 1968 to 1974. Professor Fair has taught introductory and intermediate macroeconomics at Yale since 1974. He has also taught graduate courses in macroeconomic theory and macroeconometrics.

Professor Fair's research has primarily been in the areas of macroeconomics and econometrics, with particular emphasis on macroeconometric model building. He has also done work in the areas of finance, voting behavior, and aging in sports. His publications include Specification, Estimation, and Analysis of Macroeconometric Models (Harvard Press, 1984); Testing Macroeconometric Models (Harvard Press, 1994); Estimating How the Macroeconomy Works (Harvard Press, 2004), and Predicting Presidential Elections and Other Things (Stanford University Press, 2012).

Professor Fair's U.S. and multicountry models are available for use on the Internet free of charge. The address is http://fairmodel.econ.yale.edu. Many teachers have found that having students work with the U.S. model on the Internet is a useful complement to an introductory macroeconomics course.



Sharon M. Oster is the Frederic Wolfe Professor of Economics and Management and former Dean of the Yale School of Management. Professor Oster joined Case and Fair as a coauthor in the ninth edition of this book. Professor Oster has a B.A. in Economics from Hofstra University and a Ph.D. in Economics from Harvard University.

Professor Oster's research is in the area of industrial organization. She has worked on problems of diffusion of innovation in a number of different industries, on the effect of regulations on business, and on competitive strategy. She has published a number of articles in these areas and is the author of several books, including *Modern Competitive Analysis* and *The Strategic Management of Nonprofits*.

Prior to joining the School of Management at Yale, Professor Oster taught for a number of years in Yale's Department of Economics. In the department, Professor Oster taught introductory and intermediate microeconomics to undergraduates as well as several graduate courses in industrial organization. Since 1982, Professor Oster has taught primarily in the Management School, where she teaches the core microeconomics class for MBA students and a course in the area of competitive strategy. Professor Oster also consults widely for businesses and nonprofit organizations and has served on the boards of several publicly traded companies and nonprofit organizations.

Brief Contents

PART	I Introduction to Economics 1	22 Unemployment, Inflation, and Long-Run Growth 445	
1	The Scope and Method of Economics 1		
2	The Economic Problem: Scarcity and Choice 23	PART V The Core of Macroeconomic	
3	Demand, Supply, and Market Equilibrium 43	Theory 461	
4	Demand and Supply Applications 74	23 Aggregate Expenditure and Equilibrium Output 463	
5	Elasticity 92	24 The Government and Fiscal Policy 484	
PART	TII The Market System 113	25 Money, the Federal Reserve, and the Interest Rate 510	
6	Household Behavior and Consumer Choice 116		امناما
7	The Production Process: The Behavior of Profit-Maximizing Firms 145	26 The Determination of Aggregate Output, the P Level, and the Interest Rate 537	rice
8	Short-Run Costs and Output Decisions 168	27 Policy Effects and Cost Shocks in the AS/AD Model 554	
9	Long-Run Costs and Output Decisions 188	28 The Labor Market in the Macroeconomy 567	,
10	Input Demand: The Labor and Land Markets 212	,	
11	Input Demand: The Capital Market and the Investment Decision 228	PART VI Further Macroeconomics Issues 586	
12	General Equilibrium and the Efficiency of Perfect Competition 249	29 Financial Crises, Stabilization, and Deficits 5	86
PART		30 Household and Firm Behavior in the Macroeconomy: A Further Look 602	
Role of Government 264		31 Long-Run Growth 623	
13	Monopoly and Antitrust Policy 264	32 Alternative Views in Macroeconomics 639	
14	Oligopoly 289	PART VII The World Economy 655	
15	Monopolistic Competition 312	•	
16	Externalities, Public Goods, and Common Resources 327	33 International Trade, Comparative Advantage, a Protectionism 655	ınc
17	Uncertainty and Asymmetric Information 350	34 Open-Economy Macroeconomics: The Balance Payments and Exchange Rates 679	e of
18	Income Distribution and Poverty 366	35 Economic Growth in Developing Economies	70:
19	Public Finance: The Economics of Taxation 390	1 0	
PART	TIV Concepts and Problems	PART VIII Methodology 722	
	in Macroeconomics 412	36 Critical Thinking about Research 722	
20	Introduction to Macroeconomics 412	Glossary 737	
21	Measuring National Output and National	Index 752	
	Income 425	Photo Credits 779	

Contents

PART I Introduction to Economics 1	Mixed Systems, Markets, and Governments 38 Looking Ahead 38
The Scope and Method	Summary 38 Review Terms and Concepts 39 Problems 39
of Economics 1	
Why Study Economics? 2 To Learn a Way of Thinking 2	3 Demand, Supply, and Market Equilibrium 43
ECONOMICS IN PRACTICE Rainfall and Schooling	•
in India 3	Firms and Households: The Basic
ECONOMICS IN PRACTICE Majoring in Economics	Decision-Making Units 44
Makes You Less Vulnerable to a Recession! 4	Input Markets and Output Markets: The Circular Flow 44
To Understand Society 4	
To Be an Informed Citizen 5	Demand in Product/Output Markets 46 Changes in Quantity Demanded versus Changes
The Scope of Economics 5 Microeconomics and Macroeconomics 5	in Demand 46
ECONOMICS IN PRACTICE iPod and the World 6	Price and Quantity Demanded: The Law
The Diverse Fields of Economics 7	of Demand 47
The Method of Economics 8	Other Determinants of Household Demand 50
Theories and Models 8	ECONOMICS IN PRACTICE Have You Bought This
ECONOMICS IN PRACTICE Does Your Roommate	Textbook? 51
Matter for Your Grades? 10	ECONOMICS IN PRACTICE On Sunny Days People
Economic Policy 10	Buy Convertibles! 52
An Invitation 12	Shift of Demand versus Movement along
Economic Skills and Economics as a Career 12	a Demand Curve 53
Summary 12 Review Terms and Concepts 13	From Household Demand to Market Demand 54
Problems 13 Appendix: How to Read and Understand Graphs 15	Supply in Product/Output Markets 56 Price and Quantity Supplied: The Law of Supply 57
	Other Determinants of Supply 58
∠ and Choice 23	Shift of Supply versus Movement along a Supply
	Curve 59
Scarcity, Choice, and Opportunity Cost 24 Scarcity and Choice in a One-Person	From Individual Supply to Market Supply 60
Economy 24	Market Equilibrium 61
Scarcity and Choice in an Economy of Two or	Excess Demand 61
More 25	Excess Supply 63
ECONOMICS IN PRACTICE Frozen Foods and	Market Equilibrium with Equations 64
Opportunity Costs 26	Changes in Equilibrium 64
The Production Possibility Frontier 29	ECONOMICS IN PRACTICE Quinoa 67
The Economic Problem 35	Demand and Supply in Product Markets:
ECONOMICS IN PRACTICE Trade-Offs among the	A Review 67
Rich and Poor 36	ECONOMICS IN PRACTICE Why Do the Prices
Economic Systems and the Role	of Newspapers Rise? 68
of Government 36	Looking Ahead: Markets and the Allocation
Command Economies 36	of Resources 69
Laissez-Faire Economies: The Free Market 37	Summary 69 Review Terms and Concepts 70 Problems 71

Demand and Supply	ECONOMICS IN PRACTICE Tax Rates and Migration
Applications 74	in Europe 105 What Happens when We Raise Taxes:
The Price System: Rationing and Allocating	Using Elasticity 105
Resources 75	Looking Ahead 107
Price Rationing 75	Summary 107 Review Terms and Concepts 108 Problems 108
Constraints on the Market and Alternative	community 10, No. 20, 10, 10, 10, 10, 10, 10, 10, 10, 10, 1
Rationing Mechanisms 77	DADT II The Mentret System 112
ECONOMICS IN PRACTICE Why is My Hotel Room	PART II The Market System 113
So Expensive? A Tale of Hurricane Sandy 79	← Household Behavior and Consumer
Prices and the Allocation of Resources 81	Choice 116
Price Floor 81	
Supply and Demand Analysis: Tariffs (Tax) 82	Household Choice in Output Markets 117
ECONOMICS IN PRACTICE The Price Mechanism at Work for Shakespeare 83	The Determinants of Household Demand 117
Supply and Demand and Market	The Budget Constraint 117
Efficiency 84	The Equation of the Budget Constraint 120
Consumer Surplus 84	The Basis of Choice: Utility 121 Diminishing Marginal Utility 121
Producer Surplus 85	Allocating Income to Maximize Utility 122
Competitive Markets Maximize the Sum	The Utility-Maximizing Rule 124
of Producer and Consumer Surplus 86	ECONOMICS IN PRACTICE Price Salience 125
Potential Causes of Deadweight Loss From	Diminishing Marginal Utility and
Under- and Overproduction 87	Downward-Sloping Demand 125
Looking Ahead 88	Income and Substitution Effects 126
Summary 88 Review Terms and Concepts 88 Problems 89	The Income Effect 126
	The Substitution Effect 127
☐ Elasticity 92	Household Choice in Input Markets 128
	The Labor Supply Decision 128
Price Elasticity Of Demand 93	ECONOMICS IN PRACTICE Substitution
Slope and Elasticity 93 Types of Elasticity 94	and Market Baskets 129
Calculating Elasticities 95	The Price of Leisure 129
Calculating Percentage Changes 95	Income and Substitution Effects of a Wage
Elasticity Is a Ratio of Percentages 96	Change 130
The Midpoint Formula 96	ECONOMICS IN PRACTICE Job Flexibility for Uber Drivers 131
Elasticity Changes along a Straight-Line Demand	Saving and Borrowing: Present versus Future
Curve 97	Consumption 132
Elasticity and Total Revenue 100	A Review: Households in Output and Input
The Determinants of Demand Elasticity 101	Markets 133
Availability of Substitutes 101	Summary 133 Review Terms and Concepts 134
The Importance of Being Unimportant 101	Problems 134 Appendix: Indifference Curves 138
Luxuries versus Necessities 101	
ECONOMICS IN PRACTICE Elasticities	
at a Delicatessen in the Short Run and	7 The Production Process: The
Long Run 102	Behavior of Profit-Maximizing
The Time Dimension 102	Firms 145
Other Important Elasticities 103	The Behavior of Profit-Maximizing Firms 146
Income Elasticity of Demand 103 Cross-Price Elasticity of Demand 103	Profits and Economic Costs 147

Elasticity of Supply 104

Short-Run versus Long-Run Decisions 148

Available Technology, and Input Prices 149	the Search Business 196
The Production Process 150	Constant Returns to Scale 196
Production Functions: Total Product, Marginal	Diseconomies of Scale 197
Product, and Average Product 150	ECONOMICS IN PRACTICE Diseconomies of Scale
Production Functions with Two Variable Factors of	in Secondary School Education 197
Production 153	U-Shaped Long-Run Average Costs 198
ECONOMICS IN PRACTICE Gains from Modern Management 154	ECONOMICS IN PRACTICE The Long-Run Average Cost Curve: Flat or U-Shaped? 198
Choice of Technology 154	Long-Run Adjustments to Short-Run
ECONOMICS IN PRACTICE How Fast Should a Truck Driver Go? 155	Conditions 199 Short-Run Profits: Moves In and Out
Looking Ahead: Cost and Supply 156	of Equilibrium 199
Summary 156 Review Terms and Concepts 157	The Long-Run Adjustment Mechanism:
Problems 157 Appendix: Isoquants and Isocosts 161	Investment Flows Toward Profit Opportunities 201
	Output Markets: A Final Word 202
Short-Run Costs and Output Decisions 168	ECONOMICS IN PRACTICE Why Are Hot Dogs So Expensive in Central Park? 203
Costs in the Short Run 169 Fixed Costs 169	Summary 203 Review Terms and Concepts 204 Problems 204 Appendix: External Economies and Diseconomies 208
Variable Costs 171	
Rock Concert: Welcome to New York 176	1 O Input Demand: The Labor and Land Markets 212
Total Costs 176	Input Markets: Basic Concepts 213
Short-Run Costs: A Review 178	Demand for Inputs: A Derived Demand 213
Output Decisions: Revenues, Costs, and Profit Maximization 179	Marginal Revenue Product 213
Perfect Competition 179	ECONOMICS IN PRACTICE Do Managers
Total Revenue and Marginal Revenue 180	Matter? 214
Comparing Costs and Revenues to Maximize Profit 180	ECONOMICS IN PRACTICE How Much is Flexibility Worth? 216
The Short-Run Supply Curve 182	Labor Supply 216
Looking Ahead 183	Labor Markets 217
Summary 184 Review Terms and Concepts 185 Problems 185	The Firm's Labor Market Decision 217
	ECONOMICS IN PRACTICE The National Football League Predicts Marginal Products 218
○ Long-Run Costs and Output	Many Labor Markets 219
Decisions 188	Land Markets 219
	Rent and the Value of Output Produced
Short-Run Conditions and Long-Run Directions 189	on Land 220
	ECONOMICS IN PRACTICE Where Do You Want to Live? 221
Maximizing Profits 189 Minimizing Losses 192	
The Short-Run Industry Supply Curve 192	Input Demand Curves 221 Shifts in Factor Demand Curves 221
Long-Run Directions: A Review 194	Profit-maximizing Condition in Input
Long-Run Costs: Economies and Diseconomies	Markets 223
of Scale 194	Looking Ahead 223
Increasing Returns to Scale 195	Summary 224 Review Terms and Concepts 224 Problems 225
0	

Input Demand: The Capital Market and the Investment Decision 228	Forms of Imperfect Competition and Market Boundaries 265 Price and Output Decisions in Pure Monopoly
Capital and Investment 229	Markets 266 Demand in Monopoly Markets 266
Capital 229	
The Demand for New Capital and the Investment	ECONOMICS IN PRACTICE Figuring Out the Right Price 267
Decision 230	Perfect Competition and Monopoly
Forming Expectations 231	Compared 272
Comparing Costs and Expected Returns 232	Monopoly in the Long Run: Barriers to
The Capital Market 234	Entry 273
ECONOMICS IN PRACTICE Investment Banking,	ECONOMICS IN PRACTICE Patents and the
IPOs, and Electric Cars 235	Location of Multinational Corporations 274
Capital Income: Interest and Profits 236	The Social Costs of Monopoly 276
Financial Markets in Action 237	Inefficiency and Consumer Loss 276
ECONOMICS IN PRACTICE The Stock Market 238	Rent-Seeking Behavior 278
ECONOMICS IN PRACTICE Do Children Learn or Inherit Investing Strategies from their Parents? 239	Price Discrimination 279
Capital Accumulation and Allocation 239	Examples of Price Discrimination 280 ECONOMICS IN PRACTICE Price Discrimination
A Final Word on Capital 239	at Work: Laos's Wat Si Saket 281
Summary 240 Review Terms and Concepts 241	Remedies for Monopoly: Antitrust Policy 282
Problems 241 Appendix: Calculating Present Value 243	Major Antitrust Legislation 282
General Equilibrium and the Efficiency of Perfect Competition 249	ECONOMICS IN PRACTICE An Economist Tweets about Price Discrimination 283 Imperfect Markets: A Review and a Look Ahead 284 Summary 284 Review Terms and Concepts 285
Market Adjustment to Changes in Demand 250 Allocative Efficiency and Competitive	Problems 286
Equilibrium 252 Pareto Efficiency 252	┥ / Oligopoly 289
ECONOMICS IN PRACTICE More Corn to Burn,	14
Less to Eat 253	Market Structure in an Oligopoly 290
The Efficiency of Perfect Competition 254	ECONOMICS IN PRACTICE Patents in the
Perfect Competition Versus Real Markets 257	Smartphone Industry 292
The Sources of Market Failure 258	Oligopoly Models 293
Imperfect Competition 258	The Collusion Model 293
Public Goods 258	The Price-Leadership Model 294
Externalities 259	ECONOMICS IN PRACTICE Price-Fixing Can Send You to Jail! 294
Imperfect Information 259	The Cournot Model 295
Evaluating the Market Mechanism 260	ECONOMICS IN PRACTICE Ideology and
Summary 260 Review Terms and Concepts 261 Problems 261	Newspapers 297
PART III Market Imperfections and the Role	Game Theory 298
of Government 264	Repeated Games 300
1 Q Monopoly and Antitrust	A Game with Many Players: Collective Action Can Be Blocked by a Prisoner's Dilemma 302
Policy 264	Oligopoly and Economic Performance 303

Industrial Concentration and Technological

Change 304

Imperfect Competition and Market Power: Core

Concepts 265

The Role of Government 305	Local Provision of Public Goods: Tiebout		
Regulation of Mergers 305	Hypothesis 345		
ECONOMICS IN PRACTICE Block that Movie	Common Resources 345		
Advertisement! 306 A Proper Role for Government? 307	Summary 346 Review Terms and Concepts 346 Problems 347		
Summary 308 Review Terms and Concepts 309 Problems 309	4 7 Uncertainty and Asymmetric		
	T Uncertainty and Asymmetric Information 350		
→ Monopolistic Competition 312			
13	Decision Making Under Uncertainty: The Tools 351		
Industry Characteristics 313	Expected Value 351		
Product Differentiation and Advertising 314	Expected Utility 351		
How Many Varieties? 314	Attitudes Toward Risk 353		
How Do Firms Differentiate Products? 315	Asymmetric Information 355		
ECONOMICS IN PRACTICE Measuring the Benefits	Adverse Selection 355		
from Variety: How Many Different Pairs of Sandals Do	ECONOMICS IN PRACTICE Adverse Selection in the		
You Need? 316	Healthcare Market 357		
ECONOMICS IN PRACTICE An Economist Makes Tea 318	Market Signaling 358		
Advertising 318	ECONOMICS IN PRACTICE The Health Care		
ECONOMICS IN PRACTICE Oprah Winfrey's	Mandate 359		
Celebrity Endorsements Sell Books! 320	ECONOMICS IN PRACTICE How to Read Advertisements 360		
Price and Output Determination in	Moral Hazard 361		
Monopolistic Competition 321	Incentives 361		
Product Differentiation and Demand Elasticity 321	ECONOMICS IN PRACTICE How's the Snow? 362		
Price/Output Determination in the Short	Labor Market Incentives 362		
Run 321	Summary 363 Review Terms and Concepts 364 Problems 364		
Price/Output Determination in the Long Run 322	,		
Economic Efficiency and Resource Allocation 323	→ O Income Distribution		
Summary 324 Review Terms and Concepts 325 Problems 325	and Poverty 366		
Summary 324 Review Terms and Concepts 325 Troblems 325			
	The Sources of Household Income 367 Wages and Salaries 367		
1 C Externalities, Public Goods,	Income from Property 367		
I U and Common Resources 327	Income from the Government: Transfer		
Externalities and Environmental	Payments 367		
Economics 328	The Distribution of Market Income 367		
Marginal Social Cost and Marginal Cost	Income Inequality in the United States 367		
Pricing 328	Causes of Inequality in Market Income 369		
ECONOMICS IN PRACTICE Adjusting to an	Inequality in Wage Income 370		
Environmental Disaster: The Dust Bowl 330 Costs and Benefits of Pollution 331	ECONOMICS IN PRACTICE Everything I Needed to		
Internalizing Externalities 333	Know I Learned in Kindergarten! 371		
	ECONOMICS IN PRACTICE Social Identity and Tech		
ECONOMICS IN PRACTICE Imposing Internal Carbon Prices 338	Jobs 372		
ECONOMICS IN PRACTICE Emissions and	Inequality in Property Income 373		
Electricity Prices 340	ECONOMICS IN PRACTICE The New Rich Work! 374		
Public (Social) Goods 341	Arguments for and Against Reducing		
The Characteristics of Public Goods 341	Market-Income Inequality 375		
Public Provision of Public Goods 342	Arguments Against Redistribution 375		

Arguments in Favor of Redistribution 376

Optimal Provision of Public Goods 342

Redistribution of Income Through Taxes and	Unemployment 415
Transfers 377	Inflation and Deflation 415
The Tax System 378	The Components of the Macroeconomy 416
The Transfer System 379	The Circular Flow Diagram 416
Redistribution Effects of Taxes and Transfers	The Three Market Arenas 417
in 2013 381	The Role of the Government in
Change in U.S. Inequality Over Time:	the Macroeconomy 418
1979–2013 381	A Brief History of Macroeconomics 419
Poverty 382	ECONOMICS IN PRACTICE Macroeconomics in
The Minimum Wage 383	Literature 420
The Distribution of Wealth 384	The U.S. Economy Since 1970 421
Income Inequality in Other Countries 384	Summary 423 Review Terms and Concepts 423 Problems 423
Government or the Market? A Review 385	
Summary 386 Review Terms and Concepts 387 Problems 387	2 Measuring National Output and National Income 425
→ Public Finance: The Economics	
of Taxation 390	Gross Domestic Product 426
	Final Goods and Services 426
The Basics of Taxation 391	Exclusion of Used Goods and Paper
Taxes: Basic Concepts 391	Transactions 427
ECONOMICS IN PRACTICE Calculating Taxes 393	Exclusion of Output Produced Abroad
Tax Incidence: Who Pays? 394	by Domestically Owned Factors of
The Incidence of Payroll Taxes 394	Production 427
The Incidence of Corporate Profits Taxes 397	Calculating GDP 428
ECONOMICS IN PRACTICE Economists Argue	The Expenditure Approach 428
About the Incidence of the Corporate Profits Tax 399	ECONOMICS IN PRACTICE Where Does eBay Get
The Overall Incidence of Taxes in the United States:	Counted? 429
Empirical Evidence 399	ECONOMICS IN PRACTICE Estimating Depreciation
Excess Burdens and the Principle	in the National Income and Product Accounts 431
of Neutrality 399	The Income Approach 432
Measuring Excess Burdens 400	Nominal Versus Real GDP 434
Excess Burdens and the Degree of Distortion 401	ECONOMICS IN PRACTICE GDP: One of the Great
The Principle of Second Best 402	Inventions of the 20th Century 435 Calculating Real GDP 436
Optimal Taxation 402	Calculating Real GDP 430 Calculating the GDP Deflator 437
Tax Equity 402	The Problems of Fixed Weights 438
What Is the "Best" Tax Base? 403	Limitations of the GDP Concept 438
Social Choice 405	GDP and Social Welfare 438
The Voting Paradox 405	
Government Inefficiency: Theory of Public	The Informal Economy 439
Choice 407	ECONOMICS IN PRACTICE Green Accounting 439
Rent-Seeking Revisited 408	Gross National Income per Capita 440
Summary 408 Review Terms and Concepts 409 Problems 409	Looking Ahead 441
DADT IV Composits on 1 Dunchland	Summary 441 Review Terms and Concepts 442 Problems 442
PART IV Concepts and Problems in Macroeconomics 412	O O Hoomeleannest Inflation - 1
III Wideroeconomics 412	22 Unemployment, Inflation, and Long-Run Growth 445
○ ○ Introduction to	∠ Long-Run Growth 445
711	Unemployment 446
∠ Macroeconomics 412	• • • • • • • • • • • • • • • • • • •

Macroeconomic Concerns 413

Output Growth 413

Measuring Unemployment 446

Unemployed in a Recession 447

ECONOMICS IN PRACTICE Time Use for the

Government Purchases (G), Net Taxes (T), and Disposable Income (Y_d) 485	Tools Prior to 2008 526 Expanded Fed Activities Beginning in 2008 527
Government in the Economy 485	Rate 526
∠ ← Policy 484	How the Federal Reserve Controls the Interest
7 The Government and Fiscal	ECONOMICS IN PRACTICE Professor Serebryakov Makes an Economic Error 525
rippendia 107	Interest Rates and Security Prices 524
Summary 480 Review Terms and Concepts 480 Problems 480 Appendix 483	The Demand for Money 523
	Functions of the Federal Reserve 522
Looking Ahead 479	The Federal Reserve System 521
The Size of the Multiplier in the Real World 479	The Money Multiplier 520
ECONOMICS IN PRACTICE The Paradox of Thrift 478	The Creation of Money 518
The Multiplier Equation 477	The Modern Banking System 517
Silverado 475 The Multiplier Equation 477	George Bailey, Mary Poppins, Wyatt Earp 516
ECONOMICS IN PRACTICE General Motors' Silverado 475	ECONOMICS IN PRACTICE A Run on the Bank:
-	A Historical Perspective: Goldsmiths 515
The Multiplier 474	How Banks Create Money 515
Adjustment to Equilibrium 474	States 513
The Saving/Investment Approach to Equilibrium 473	Measuring the Supply of Money in the United
(Income) 470	Commodity and Fiat Monies 512
The Determination of Equilibrium Output	Birds! 512
Other Determinants of Planned Investment 470	ECONOMICS IN PRACTICE Don't Kill the
Planned Investment and the Interest Rate (r) 469	What Is Money? 511
Planned Investment (<i>I</i>) versus Actual Investment 469	An Overview of Money 511
Other Determinants of Consumption 468	— ✓ and the interest kate 510
Saving Behavior 468	25 Money, the Federal Reserve, and the Interest Rate 510
ECONOMICS IN PRACTICE Behavioral Biases in	Money the Federal Reserve
The Keynesian Theory of Consumption 464	Appendix Problems 509
Aggregate Expenditure and Equilibrium Output 463	Appendix B 506 Appendix Summary 509
Aggregate Expenditure and	Problems 502 EOC Questions 504 Appendix A 505
○ ○ Aggregate Evnenditure and	Summary 501 Review Terms and Concepts 502
PART V The Core of Macroeconomic Theory 461	Looking Ahead 501
DART V. The Core of Macrosconomic Theory 461	Full-Employment Budget 501
,	Automatic Stabilizers and Destabilizers 500
Summary 458 Review Terms and Concepts 458 Problems 459	Budget 500
Looking Ahead 458	The Economy's Influence on the Government
Output and Productivity Growth 456	The Federal Government Debt 499
Long-run Growth 456	Debt 498
Price Index in the News 455	tions of the Federal Government Deficit and
ECONOMICS IN PRACTICE Chain-Linked Consumer	ECONOMICS IN PRACTICE Long-Term Projec-
What about Deflation? 455	and Trump Administrations 496
The Costs of Inflation 453	Fiscal Policy since 1993: The Clinton, Bush, Obama,
The Consumer Price Index 451	The Budget in 2017 495
Inflation and Deflation 451	The Federal Budget 495
of Unemployment Persist 450	The Balanced-Budget Multiplier 493
ECONOMICS IN PRACTICE The Consequences	The Tax Multiplier 492
The Costs of Unemployment 449	The Government Spending Multiplier 489
ECONOMICS IN PRACTICE A Quiet Revolution: Women Join the Labor Force 449	Fiscal Policy at Work: Multiplier Effects 489
Components of the Unemployment Rate 448	(Income) 487
I Omnonents of the Linemaiotement Pare 1/19	I no I letermination of Editional Chitain

The Federal Reserve Balance Sheet 528	Looking Ahead 564
Tools After 2008 529	Summary 564 Review Terms and Concepts 564 Problems 564
Looking Ahead 530	
Summary 530 Review Terms and Concepts 531 Problems 531	The Labor Market in the
Appendix 534 Appendix Problems 536	
	∠
○○ The Determination of	The Labor Market: Basic Concepts 568
	The Classical View of the Labor Market 568
Aggregate Output, the Price	The Classical Labor Market and the Aggregate
Level, and the Interest	Supply Curve 570
Rate 537	The Unemployment Rate and the Classical View 570
The Aggregate Supply (AS) Curve 538	Explaining the Existence of Unemployment 570
Aggregate Supply in the Short Run 538	Efficiency Wage Theory 571
Shifts of the Short-Run Aggregate Supply Curve 540	Imperfect Information 571
The Aggregate Demand (AD) Curve 541	Minimum Wage Laws 571
Planned Aggregate Expenditure and the Interest	Explaining the Existence of Cyclical
Rate 541	Unemployment 572
The Behavior of the Fed 542	Sticky Wages 572
ECONOMICS IN PRACTICE The Fed Gets a New	ECONOMICS IN PRACTICE Evidence on Sticky
Chair, Jerome Powell 544	Wages 573
Deriving the <i>AD</i> Curve 545	ECONOMICS IN PRACTICE The Longer You Are
ECONOMICS IN PRACTICE How Does the Fed Look	Unemployed, the Harder It Is to Get a Job 574
at Inflation? 546	An Open Question 574
The Final Equilibrium 547	The Short-run Relationship Between the
Other Reasons for a Downward-Sloping AD	Unemployment Rate and Inflation 575
Curve 548	The Phillips Curve: A Historical Perspective 576
The Long Run AS Curve 548	Aggregate Supply and Aggregate Demand Analysis
Potential GDP 549	and the Phillips Curve 578
ECONOMICS IN PRACTICE The Simple "Keynesian"	Expectations and the Phillips Curve 579
Aggregate Supply Curve 550	Inflation and Aggregate Demand 579
Summary 551 Review Terms and Concepts 551 Problems 551	The Long-run Aggregate Supply Curve, Potential Output, and the Natural Rate
O T Policy Effects and Cost Shocks	of Unemployment 580
Policy Effects and Cost Shocks	The Nonaccelerating Inflation Rate
in the AS/AD Model 554	of Unemployment (NAIRU) 581
Fiscal Policy Effects 555	Looking Ahead 582
Fiscal Policy Effects in the Long Run 556	Summary 582 Review Terms and Concepts 583 Problems 583
Monetary Policy Effects 557	
The Fed's Response to the Z Factors 557	PART VI Further Macroeconomics Issues 586
Shape of the AD Curve When the Fed Cares More	Truct vi Turther Wacroeconomics issues 300
About the Price Level than Output 557	Financial Crises, Stabilization,
What Happens When There Is a Zero Interest Rate	and Deficits 586
Bound? 558	and Deficits 586
Shocks to the System 559	The Stock Market, the Housing Market, and
Cost Shocks 559	Financial Crises 587
ECONOMICS IN PRACTICE A Bad Monsoon Season	Stocks and Bonds 587
Fuels Indian Inflation 560	Determining the Price of a Stock 587
Demand-Side Shocks 561	The Stock Market Since 1948 589
Expectations 561	Housing Prices Since 1952 590
Monetary Policy Since 1970 562	Household Wealth Effects on the Economy 591
Inflation Targeting 563	Financial Crises and the 2008 Bailout 591

to Industry 624

for Growth 626

Sources of Economic Growth 625

ECONOMICS IN PRACTICE Government Strategy

Increase in Labor Supply 625

ECONOMICS IN PRACTICE Predicting	Increase in Physical Capital 627
Recessions 592	Increase in the Quality of the Labor Supply
Time Lags Regarding Monetary and Fiscal	(Human Capital) 629
Policy 593	Increase in the Quality of Capital (Embodied
Recognition Lags 595	Technical Change) 629
Implementation Lags 595	ECONOMICS IN PRACTICE German Jewish Émigrés
Response Lags 596	Contribute to U.S. Growth 630
Summary 597	Disembodied Technical Change 630
Government Deficit Issues 597	More on Technical Change 631
Deficit Targeting 597	U.S. Labor Productivity: 1952 I–2017 IV 632
Summary 599 Review Terms and Concepts 600 Problems 600	Growth and the Environment and Issues of Sustainability 633
O Household and Firm Behavior in	Summary 635 Review Terms and Concepts 635 Problems 636
the Macroeconomy: A Further	, 1
Look 602	
	32 Alternative Views in Macroeconomics 639
Households: Consumption and Labor Supply Decisions 603	
	Keynesian Economics 640
The Life-Cycle Theory of Consumption 603	Monetarism 640
The Labor Supply Decision 604	The Velocity of Money 640
Interest Rate Effects on Consumption 606	The Quantity Theory of Money 641
Government Effects on Consumption and Labor	The Keynesian/Monetarist Debate 642
Supply: Taxes and Transfers 606	Supply-Side Economics 643
A Possible Employment Constraint on Households 607	The Laffer Curve 643
	Evaluating Supply-Side Economics 644
A Summary of Household Behavior 608	New Classical Macroeconomics 645
The Household Sector Since 1970 608	The Development of New Classical
ECONOMICS IN PRACTICE Measuring Housing	Macroeconomics 645
Price Changes 609	Rational Expectations 646
Firms: Investment and Employment Decisions 611	ECONOMICS IN PRACTICE How Are Expectations
	Formed? 647
Expectations and Animal Spirits 611	Real Business Cycle Theory and New Keynesian
Excess Labor and Excess Capital Effects 612	Economics 648
Inventory Investment 613	Evaluating the Rational Expectations
A Summary of Firm Behavior 614	Assumption 649
The Firm Sector Since 1970 614	Behavioral Macroeconomics 650
Productivity and the Business Cycle 616	Testing Alternative Macroeconomic
The Short-Run Relationship Between Output	Models 650
and Unemployment 617	Summary 651 Review Terms and Concepts 652 Problems 652
The Size of the Multiplier 618	
ECONOMICS IN PRACTICE The Mafia Link 619	PART VII The World Economy 655
Summary 619 Review Terms and Concepts 621 Problems 621	
Q → Long-Run Growth 623	33 International Trade,
O I	OO Comparative Advantage,
The Growth Process: From Agriculture	and Protectionism 655

Trade Surpluses and Deficits 656

Advantage 656

Advantage 657

The Economic Basis for Trade: Comparative

Absolute Advantage versus Comparative

Terms of Trade 661 Exchange Rates 662	35 Economic Growth in Developing Economies 705
The Sources of Comparative Advantage 664	CO Economies 705
The Heckscher-Ohlin Theorem 664	Life in the Developing Nations: Population
Other Explanations for Observed Trade	and Poverty 706
Flows 665	ECONOMICS IN PRACTICE What Can We Learn from the Height of Children 2, 707
Trade Barriers: Tariffs, Export Subsidies,	from the Height of Children? 707 Economic Development: Sources
and Quotas 665	and Strategies 707
ECONOMICS IN PRACTICE Globalization Improves	The Sources of Economic Development 708
Firm Productivity 666 U.S. Trade Policies, GATT, and the WTO 667	ECONOMICS IN PRACTICE Corruption 710
ECONOMICS IN PRACTICE What Happens When	Strategies for Economic Development 711
We Lift a Quota? 667	ECONOMICS IN PRACTICE Who You Marry May
Free Trade or Protection? 669	Depend on the Rain 713
The Case for Free Trade 669	Two Examples of Development: China
The Case for Protection 671	and India 715
ECONOMICS IN PRACTICE A Petition 673	ECONOMICS IN PRACTICE Cell Phones Increase Profits for Fishermen in India 716
An Economic Consensus 675	Development Interventions 716
Summary 675 Review Terms and Concepts 676 Problems 676	Random and Natural Experiments: Some New
	Techniques in Economic Development 717
Open-Economy Macroeconomics:	Education Ideas 717
ン 台 The Balance of Payments and	Health Improvements 718
Exchange Rates 679	Summary 719 Review Terms and Concepts 719 Problems 720
The Balance of Payments 680	
The Current Account 680	PART VIII Methodology 722
The Financial Account 682	
ECONOMICS IN PRACTICE Who Are the Debtor	Q C Critical Thinking about
Nations? 683	OO Research 722
Equilibrium Output (Income) in an Open Economy 683	Selection Bias 723
The International Sector and Planned Aggregate	Causality 724
Expenditure 683	Correlation versus Causation 724
Imports, Exports, and the Trade Feedback	Random Experiments 725
Effect 686	Regression Discontinuity 726
Import and Export Prices and the Price Feedback	ECONOMICS IN PRACTICE Moving
Effect 686	to Opportunity 727
The Open Economy with Flexible Exchange Rates 687	ECONOMICS IN PRACTICE Birth Weight and Infant Mortality 728
The Market for Foreign Exchange 688	Difference-in-Differences 729
Factors That Affect Exchange Rates 691	ECONOMICS IN PRACTICE Using Difference-in-
The Effects of Exchange Rates on the	Differences to Study the Minimum Wage 730
Economy 693	Statistical Significance 731
An Interdependent World Economy 696	Regression Analysis 732
Summary 696 Review Terms and Concepts 697 Problems 697	Summary 734 Review Terms and Concepts 734 Problems 735
Appendix 699	Glossary 737
	Index 752

Photo Credits 779

Preface

New to this Edition

Updates for this edition of Principles of Economics include:

- It is our hope that students will come to see both how broad the tools of economics are and how exciting is much of the new research in the field. The 13th edition has continued the changes in the *Economics in Practice* boxes that we began several editions ago. In these boxes, we aim to bring economic thinking to the concerns of the typical student. In many cases, we do this by spotlighting recent research, much of it by young scholars. Here are some examples of the topics we cover in the new boxes:
 - Research on the role weather plays in reducing school achievement in rural India by changing the importance of child labor in agriculture (Chapter 1, "The Scope and Method of Economics").
 - The strength of the economics major in helping students avoid unemployment in a recession, showing how the skills students learn in an economics class can benefit them regardless of the career path they choose (Chapter 1, "The Scope and Method of Economics").
 - The E-Z pass and the role of price salience in determining a customer's response to price changes (Chapter 6, "Household Behavior and Consumer Choice"). This is one of the several new behavioral economics boxes we have in the new edition.
 - The Marshall Plan's effects on managerial training and company productivity (Chapter 7, "The Production Process: The Behavior of Profit-Maximizing Firms").
 - How researchers can use data on adopted children to explore whether generationally-correlated investing patterns are learned behavior or have some genetic component reflecting risk preference (Chapter 11, "Input Demand: The Capital Market and the Investment Decision").
 - Most coders are men. How much does this have to do with gender identity? We discuss an experiment in Peru by a nonprofit to see if more women can be encouraged to go into this lucrative field (Chapter 18, "Income Distribution and Proverty").
 - Whether shareholders or workers benefit from the 2017 Trump tax package's big reduction in the corporate income tax (Chapter 19, "Public Finance: The Economics of Taxation").
- We have reworked some of the chapters to streamline them and to improve readability. In the discussions of supply and demand and the discussions of perfect and imperfect competition, we have added simple algebraic material to the graphical, numeric and verbal explanations to aid in clarity of understanding.
 - Chapter 11, "Input Demand: The Capital Market and the Investment Decision," has been considerably reworked to include a more thorough discussion of finance, that should be especially interesting to students who anticipate a career in the financial sector.
 - Chapter 18, "Income Distribution and Poverty," has also been substantially reworked to reflect the increased worldwide concern with issues of inequality and economic mobility.
 - In Chapter 32, "Alternative Views in Macroeconomics," a discussion of behavioral macroeconomics has been added to the Alternative views of macroeconomics.
- We continue to be very excited about Chapter 36, "Critical Thinking About Research." This
 material is unique in an introductory economics text. This chapter covers the research
 methodology of economics, where we highlight some of the key concerns of empirical
 economics: selection issues, causality, statistical significance, and regression analysis.
 Methodology is a key part of economics these days, and we have tried to give the introductory student a sense of what this methodology is and how to apply it in class and beyond.
- All of the macro data have been updated through 2018. The slow recovery from the 2008–2009 recession is still evident in these data. This gives students a good idea of what has been happening to the economy since they left high school.

- Many end-of-chapter problems have been revised.
- We have added Critical Thinking questions to each Economics in Practice box and each end-of-chapter section, to reinforce the underlying economic principles and to give students practical application of what they've learned.

The Principles of Economics Program

Our goal in the 13th edition, as it was in the first edition, is to instill in students a fascination with both the functioning of the economy and the power and breadth of economics. The first line of every edition of our book has been "The study of economics should begin with a sense of wonder." We hope that readers come away from our book with a basic understanding of how market economies function, an appreciation for the things they do well, and a sense of the things they do poorly. We also hope that readers begin to learn the art and science of economic thinking and begin to look at some policy, and, even personal decisions, in a different way. We have prepared this edition of the text and MyLab Economics with this in mind. To improve student results, we recommend pairing the text content with MyLab Economics, which is the teaching and learning platform that empowers you to reach every student. By combining trusted author content with digital tools and a flexible platform, MyLab personalizes the learning experience and will help your students learn and retain key course concepts while developing skills that future employers are seeking in their candidates. From Digital Interactives to Real-time Data Analysis Exercises, MyLab Economics helps you teach your course, your way. Learn more at www.pearson.com/mylab/economics.

Solving Teaching and Learning Challenges

As authors and teachers, we understand the challenges of the principles of economics course. The foundational themes of *Principles of Economics*, 13th edition, are to introduce the discipline of economics and to provide a basic understanding of how economies function. This requires a blend of economic theory, institutional material, and real-world applications. We have maintained a balance between these ingredients in every chapter. There is such volume of material for teachers to cover, and for students to understand. We address this learning challenge through: (1) A three-tiered approach of explaining key concepts through relevant stories, graphs and equations (2) Pedagogical features in the text and accompanying digital resources in MyLab Economics that illustrate and reinforce key concepts through real-world examples and applications that are relevant to students; (3) Graphs and animations; and (4) A wide variety of questions and problems.

Three-Tiered Explanations: Stories-Graphs-Equations

Professors who teach principles of economics are faced with a classroom of students with different abilities, backgrounds, and learning styles. For some students, analytical material is difficult no matter how it is presented; for others, graphs and equations seem to come naturally. The problem facing instructors and textbook authors alike is how to convey the core principles of the discipline to as many students as possible without selling the better students short. Our approach to this problem is to present most core concepts in the following three ways.

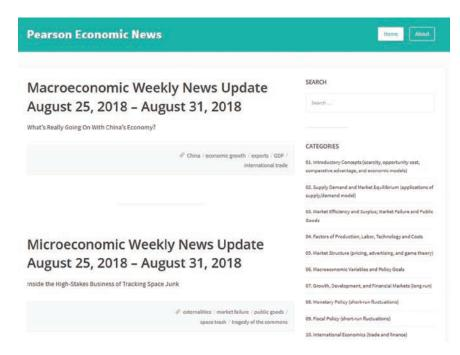
First, we present each concept in the context of a simple intuitive *story* or example in words often followed by a table. Second, we use a *graph* in most cases to illustrate the story or example. And finally, in many cases where appropriate, we use an *equation* to present the concept with a mathematical formula. In this edition, we have strengthened this element without greatly increasing mathematical levels needed for the class. For students who would benefit from a math review, MyLab Economics offers math skills review Chapter R, accessible from the assignment manager and containing over 150 graphing, algebra, and calculus exercises for homework, quiz, and test use.

Economics in Practice

We know that students are best motivated when they see the relevance of what they're learning to the world they live in. We've created *Economics in Practice* with a focus on recent research or events that support a key concept in the chapter and help students think about the broad and exciting applications of economics to their lives and the world around them. Each box contains a Critical Thinking question or two to further connect the material they are learning with their lives.

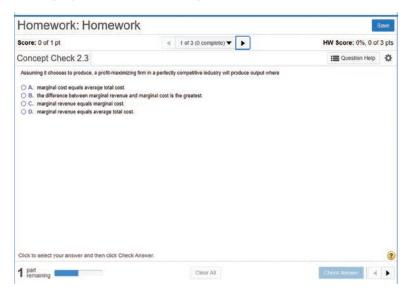
ECONOMICS IN PRACTICE Have You Bought This Textbook? As all of you know full well, college textbooks are expensive. At first, it may seem as though there are few substitutes available for the cash-strapped undergraduate. After all, if your professor assigns Smith's Principles of Biology to you, you cannot go out and see if Jones' Principles of Chemistry is perhaps cheaper and buy it instead. As it turns out, as some recent work by Judy Chevalier and Austan Goolsbee¹ discovered, even when instructors require particular texts, when prices are high students have found substitutes. Even in the textbook market student demand does slope down! Chevalier and Goolsbee collected data on textbooks from more than 1600 colleges for the years 1997-2001 to do their research. For that period, the lion's share of both new and used college textbooks was sold in college bookstores. Next, they looked at class enrollments for each college in the large CRITICAL THINKING majors: economics, biology, and psychology. In each of those classes they were able to learn which textbook had been as-1. If you were to construct a demand curve for a resigned. At first, one might think that the total number of quired text in a course, where would that demand textbooks, used plus new, should match the class enrollment. curve intersect the horizontal axis? After all, the text is required! In fact, what they found was the 2. And this much harder question: In the year before higher the textbook price, the more text sales fell below class a new edition of a text is published, many college enrollments. bookstores will not buy the older edition. Given this So what substitutes did students find for the required text? fact, what do you think happens to the gap between While the paper has no hard evidence on this, students themenrollments and new plus used book sales in the year selves gave them lots of suggestions. Many decide to share before a new edition of a text is expected? books with roommates. Others use the library more. These ¹Judith Chevalier and Austan Goolsbee, "Are Durable Goods Consumers solutions are not perfect, but when the price is high enough, Forward Looking? Evidence From College Textbooks," Quarterly Journal of Economics, 2009: 1853–1884. students find it worth their while to walk to the library!

To further promote the relevance of economics, *Current News Exercises* provide a turnkey way to assign gradable news-based exercises in MyLab Economics. Each week, Pearson scours the news, finds a current microeconomics and macroeconomics news article or video, creates exercises around these news articles, and then automatically adds them to MyLab Economics. Assigning and grading current news-based exercises that deal with the latest micro and macro events and policy issues has never been more convenient.



Concept Checks

Giving students the opportunity to practice what they are learning along the way is critical to their success in the principles of economics course. New for this edition, each section and subsection of each learning objective, and select key figures, is reinforced with a Concept Check in the eText of MyLab Economics that contains one or two multiple choice, true/false, or fill-in questions. These checks act as "speed bumps" that encourage students to stop and check their understanding of fundamental terms and concepts before moving on to the next section. The goal is to help students assess their progress on a section-by-section basis, so they can be better prepared for homework, quizzes, and exams.

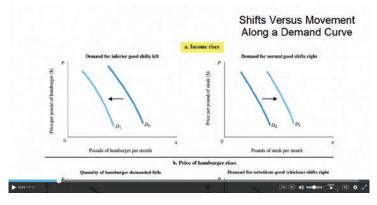


Graphing Animations

Graphs are the backbone of introductory economics, but many students struggle to understand and work with them. The Chapter 1 Appendix, "How to Read and Understand Graphs," shows readers how to interpret the over 200 graphs featured in this book. To make interpreting graphs easier for students, we use red curves to illustrate the behavior of firms, blue curves to show the behavior of households, and a different shade of red and blue to signify a shift in a curve.

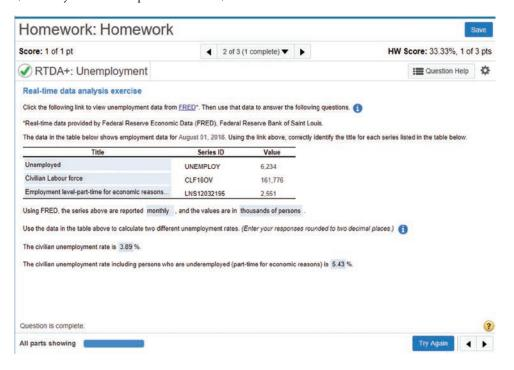
The figures in the book are also an integral part of our three-tiered approach to explain concepts in words, equations and graphs. They promote learning as students read an example or story, followed by a mathematical representation, and then see a graphical representation.

Select numbered figures in the text have a supporting animated version in MyLab Economics. The goal is to help students understand shifts in curves, movements along curves, and changes in equilibrium values by bringing graphs to life. Having an animated version of a graph helps students who have difficulty interpreting the static version in the printed text. Graded practice exercises are included with the animations to give students practice reading and interpreting graphs.



Real-Time Data

Currency is imperative in economics, particularly macroeconomics. We achieve this with real-time data analysis figures and exercises. Many of the key figures in the text have been updated in the MyLab with real-time data from the Federal Reserve's Economic Data (FRED™) — a comprehensive, up-to-date data set maintained by the Federal Reserve Bank of St. Louis. These animated graphs help students understand shifts in curves, movements along curves, and changes in equilibrium values. Easy to assign and automatically graded, Real-Time Data Analysis exercises use up-to-the-minute, real-time macroeconomic data. These exercises communicate directly with the Federal Reserve Bank of St. Louis's FRED™ site, so every time FRED posts new data, students see it.



Critical Thinking Questions

Throughout the course, and after graduation, students need to demonstrate critical thinking skills in their work and careers. To help develop these essential skills, we've added a new section of Critical Thinking questions to give students practice in higher-order thinking. Available in MyLab Economics, each end-of-chapter problem set ends with a *Critical Thinking Questions* section. These questions ask students to think more deeply about the concepts they've learned in the chapter when answering them. These assignable essay questions can be used on homework, tests, or quizzes. They require manual scoring; however, each essay question includes a sample correct answer to make grading easy.

CRITICAL THINKING QUESTIONS -

QUESTION 1 When an unemployed individual gives up looking for work and leaves the labor force, she is no longer considered unemployed. What happens to the unemployment rate as a result? Does this mean that the unemployment rate understates or overstates the problem of joblessness?

QUESTION 2 According to the Efficiency Wage Theory, employers occasionally pay workers more than the equilibrium wage in the market in order to increase productivity. Explain how this would lead to reduced turnover.

Problems and Solutions

Each chapter and appendix ends with a problem set that asks students to think about and apply what they've learned in the chapter. These problems are not simple memorization questions. Rather, they ask students to perform graphical analysis or to apply economics to a real-world situation or policy decision. More challenging problems are indicated by an asterisk. Many problems have been updated. These problems can be assigned and auto-graded in MyLab Economics and are available with optional just-in-time learning aids to help students

when they need it the most. Students can also practice these problems in the Study Plan. The Study Plan gives students personalized recommendations, practice opportunities, and learning aids to help them stay on track.

Developing Employability Skills

For students to succeed in a rapidly changing job market, they should be aware of their career options and how to go about developing the many skills they will need to do so. We focus on developing these skills in a variety of ways.

In the text, the *Economics in Practice* boxes help students think deeply about concepts and make connections between what they learn in class and how it can apply to their job in the real world. Chapter 1's *Economics in Practice* box explores how majoring in economics can help make students less vulnerable to recession. Chapter 11's *Economics in Practice* boxes highlight investment banking, the stock market, and investing strategies, topics of particular interest and relevance to students studying economics and finance.

In MyLab Economics, the *Critical Thinking Questions* and *Current News* exercises encourage application of skills that will contribute toward success in this course and in the future, regardless of each students' career path.

Table of Contents Overview

Microeconomic Structure

The organization of the microeconomic chapters continues to reflect our belief that the best way to understand how market economies operate—and the best way to understand basic economic theory—is to work through the perfectly competitive model first, including discussions of output markets (goods and services) and input markets (land, labor, and capital), and the connections between them before turning to noncompetitive market structures such as monopoly and oligopoly. When students understand how a simple, perfectly competitive system works, they can start thinking about how the pieces of the economy "fit together." We think this is a better approach to teaching economics than some of the more traditional approaches, which encourage students to think of economics as a series of disconnected alternative market models. We also make extensive use of concrete examples, designed to help students see the power of the simple economic model. A mastery of this material is invaluable to students interested in careers in business and the public sector. Our core interest is in helping students to think about the world using economics.

Learning perfect competition first also enables students to see the power of the market system. It is impossible for students to discuss the efficiency of markets as well as the problems that arise from markets until they have seen how a simple, perfectly competitive market system produces and distributes goods and services. This is our purpose in Chapters 6 through 11.

Chapter 12, "General Equilibrium and the Efficiency of Perfect Competition," is a pivotal chapter that links simple, perfectly competitive markets with a discussion of market imperfections and the role of government. Chapters 13 through 15 cover three noncompetitive market structures—monopoly, monopolistic competition, and oligopoly. Chapter 16 covers externalities, public goods, and social choice. Chapters 17 covers uncertainty and asymmetric information. Chapters 18 and 19 cover income distribution as well as taxation and government finance. Figure II.2 from page 110 gives you an overview of our structure.

Macroeconomic Structure

We remain committed to the view that it is a mistake simply to throw aggregate demand and aggregate supply curves at students in the first few chapters of a principles book. To understand the AS and AD curves, students need to know about the functioning of both the goods market and the money market. The logic behind the simple demand curve is wrong when it is applied to the relationship between aggregate demand and the price level. Similarly, the logic behind the simple supply curve is wrong when it is applied to the relationship between aggregate supply and the price level. We thus build up to the AS/AD model slowly.

The goods market is discussed in Chapters 23 and 24 (the *IS* curve). The money market is discussed in Chapter 25 (material behind the Fed rule). Everything comes together in Chapter 26, which derives the *AD* and *AS* curves and determines the equilibrium values of aggregate output, the price level, and the interest rate. This is the core chapter and where the Fed rule plays a major role. Chapter 27 then uses the model in Chapter 26 to analyze policy effects and cost shocks. Chapter 28 then brings in the labor market. Figure V.1 on page 459 gives you an overview of this structure.

One of the big issues in the organization of the macroeconomic material is whether long-run growth issues should be taught before short-run chapters on the determination of national income and countercyclical policy. In the last four editions, we moved a significant discussion of growth to Chapter 22, "Unemployment, Inflation, and Long-Run Growth," and highlighted it. However, while we wrote Chapter 31, the major chapter on long-run growth, so that it can be taught before or after the short-run chapters, we remain convinced that it is easier for students to understand the growth issue once they have come to grips with the logic and controversies of short-run cycles, inflation, and unemployment.

Instructor Teaching Resources

The instructor supplements are designed to make teaching and testing flexible and easy and are available for *Micro*, *Macro*, and *Economics* volumes.

This program comes with the following teaching resources:

Supplements available to instructors at www.pearsonhighered.com/case	Features of the Supplement
Instructor's Manual authored by Tony Lima of California State University, East Bay	 Detailed Chapter Outlines include key terminology, teaching notes, and lecture suggestions. Topics for Class Discussion provide topics and realworld situations that help ensure that economic concepts resonate with students. Unique Economics in Practice features that are not in the main text provide extra real-world examples to present and discuss in class. Teaching Tips provide tips for alternative ways to cove the material and brief reminders on additional help to provide students. These tips include suggestions for exercises and experiments to complete in class. Extended Applications include exercises, activities, and experiments to help make economics relevant to students. Solutions are provided for all problems in the book.
Test Bank authored by Randy Methenitis of Richland College and Richard Gosselin of Houston Community College	 Multiple-choice, true/false, short- answer, and graphing questions with these annotations: Difficulty level (1 for straight recall, 2 for some analysis, 3 for complex analysis) Type (Multiple-choice, true/false, short-answer, essay) Topic (The term or concept the question supports) Learning outcome AACSB learning standard (Written and Oral Communication; Ethical Understanding and Reasoning; Analytical Thinking; Information Technology; Interpersona Relations and Teamwork; Diverse and Multicultural Work; Reflective Thinking; Application of Knowledge)
Computerized TestGen	TestGen allows instructors to: Customize, save, and generate classroom tests Edit, add, or delete questions from the Test Item Files Analyze test results Organize a database of tests and student results.

PowerPoints

authored by Jim Lee of Dickinson State University

- Slides include all the graphs, tables, and equations in the textbook.
- PowerPoints meet accessibility standards for students with disabilities. Features include, but not limited to:
 - Keyboard and Screen Reader access
 - · Alternative text for images
 - High color contrast between background and foreground colors

Acknowledgments

We are grateful to the many people who helped us prepare the 13th edition. We thank David Alexander, our Portfolio Manager, and Carolyn Philips, our Content Producer, for their help and enthusiasm.

Jennifer Gavigan, project manager at Integra Software Services, Inc., kept us on schedule and ensured that the production process of the book went smoothly. We want to give special thanks to Patsy Balin, Murielle Dawdy, and Tracy Waldman for their research assistance.

We also owe a debt of gratitude to those who reviewed and checked the 13th edition for accuracy. They provided us with valuable insight as we prepared this edition and its supplement package.

Reviewers of the 13th Edition

Tom Beveridge, Durham Technical
Community College
Mike Brandl, Ohio State
Shuang Feng, Edinboro University Of
Pennsylvania
Dave Gordon, University of Saint Francis
Ahsan Habib, Adrian College
Tahereh Hojjat, DeSales University
Sarah Hsu, SUNY at New Paltz
Barbara John, University of Dayton
Theresa Powell, University of Dayton
Fahlino Sjuib, Framingham State
University
Toni Weiss, Tulane University

Reviewers of Previous Editions

Benaiah Yongo, Kettering University

Cynthia Abadie, Southwest Tennessee
Community College
Shawn Abbott, College of the Siskiyous
Fatma Abdel-Raouf, Goldey-Beacom
College
Lew Abernathy, University of North
Texas
Rebecca Abraham, Nova Southeastern
University
Basil Adams, Notre Dame de Namur
University
Jack Adams, University of Maryland
Bahram Adrangi, University of Portland
Douglas K. Adie, Ohio University
Douglas Agbetsiafa, Indiana University,
South Bend

Sheri Aggarwal, University of Virginia

Carlos Aguilar, El Paso Community Ehsan Ahmed, James Madison University Ferhat Akbas, Texas A&M University Sam Alapati, Rutgers University Terence Alexander, Iowa State University John W. Allen, Texas A&M University Polly Allen, University of Connecticut Stuart Allen, University of North Carolina at Greensboro Hassan Aly, Ohio State University Alex Anas, University at Buffalo, The State University of New York David Anderson, Centre College Joan Anderssen, Arapahoe Community College Anthony Andrews, Governors State University Jim Angresano, Hampton-Sydney College Kenneth S. Arakelian, University of Rhode Island Harvey Arnold, Indian River Community College Nick Apergis, Fordham University Bevin Ashenmiller, Occidental College Richard Ashley, Virginia Technical University Birjees Ashraf, Houston Community College Southwest Kidane Asmeron, Pennsylvania State University Musa Ayar, University of Texas, Austin

James Aylesworth, Lakeland Community

Asatar Bair, City College of San Francisco

Moshen Bahmani, University of

Wisconsin—Milwaukee

College

Diana Bajrami, College of Alameda Mohammad Bajwa, Northampton Community College Rita Balaban, University of North Carolina, Chapel Hill A. Paul Ballantyne, University of Colorado, Colorado Springs Richard J. Ballman, Jr., Augustana College King Banaian, St. Cloud State University Nick Barcia, Baruch College Henry Barker, Tiffin University Robin Bartlett, Denison University Laurie Bates, Bryant University Kari Battaglia, University of North Texas Leon Battista, Bronx Community College Amanda Bayer, Swarthmore College Klaus Becker, Texas Tech University Richard Beil, Auburn University Clive Belfield, Queens College Willie J. Belton, Jr., Georgia Institute of Technology Daniel K. Benjamin, Clemson University Charles A. Bennett, Gannon University Emil Berendt, Siena Heights University Daniel Berkowitz, University of Pittsburgh Kurt Beron, University of Texas, Dallas Derek Berry, Calhoun Community College Tibor Besedes, Georgia Institute of Technology Thomas Beveridge, Durham Technical Community College Anoop Bhargava, Finger Lakes CC

Eugenie Bietry, Pace University

Kelly Blanchard, Purdue University

J. Jeffrey Blais, Rhode Island College

Mannie Bloemen, Houston Community College Mark Bock, Loyola College in Maryland Howard Bodenhorn, Lafayette College Bruce Bolnick, Northeastern University Frank Bonello, University of Notre Dame Jeffrey Bookwalter, University of Montana Antonio Bos, Tusculum College Maristella Botticini, Boston University George Bowling, St. Charles Community College G. E. Breger, University of South Carolina Dennis Brennan, William Rainey Harper **Junior College** Anne E. Bresnock, California State Polytechnic University, Pomona, and the University of California, Los Angeles Barry Brown, Murray State University Bruce Brown, California State Polytechnic University, Pomona Jennifer Brown, Eastern Connecticut State University David Brownstone, University of California, Irvine Don Brunner, Spokane Falls Community College Jeff Bruns, Bacone College David Bunting, Eastern Washington University Barbara Burnell, College of Wooster Alison Butler, Willamette University Charles Callahan, III, State University of New York at Brockport Fred Campano, Fordham University Douglas Campbell, University of Memphis Beth Cantrell, Central Baptist College Kevin Carlson, University of Massachusetts, Boston Leonard Carlson, Emory University Arthur Schiller Casimir, Western New **England College** Lindsay Caulkins, John Carroll University Atreya Chakraborty, Boston College Suparna Chakraborty, Baruch College of the City University of New York Winston W. Chang, University at Buffalo, The State University of New York Janie Chermak, University of New Mexico David Ching, University of Hawaii – Honolulu Harold Christensen, Centenary College Daniel Christiansen, Albion College Susan Christoffersen, Philadelphia University Samuel Kim-Liang Chuah, Walla Walla Dmitriy Chulkov, Indiana University, Kokomo

David Colander, Middlebury College

Paula M. Cole, University of Denver Daniel Condon, University of Illinois at Chicago; Moraine Valley Community College Karen Conway, University of New Hampshire Cesar Corredor, Texas A&M University David Cowen, University of Texas, Tyler Cowen, George Mason University Amy Cramer, Pima Community College, West Campus Peggy Crane, Southwestern College Barbara Craig, Oberlin College Jerry Crawford, Arkansas State University James Cunningham, Chapman University Scott Cunningham, Baylor University Elisabeth Curtis, Dartmouth James D'Angelo, University of Cincinnati David Dahl, University of St. Thomas Sheryll Dahlke, Lees-McRae College Joseph Dahms, Hood College Sonia Dalmia, Grand Valley State University Rosa Lea Danielson, College of DuPage David Danning, University of Massachusetts, Boston Minh Quang Dao, Eastern Illinois University Amlan Datta, Cisco Junior College David Davenport, McLennan Community College Stephen Davis, Southwest Minnesota State University Dale DeBoer, Colorado University, Colorado Springs Dennis Debrecht, Carroll College Juan J. DelaCruz, Fashion Institute of Technology and Lehman College Greg Delemeester, Marietta College Yanan Di, State University of New York, Stony Brook Amy Diduch, Mary Baldwin College Timothy Diette, Washington and Lee University Vernon J. Dixon, Haverford College Alan Dobrowolksi, Manchester Community College Eric Dodge, Hanover College Carol Dole, Jacksonville University Michael Donihue, Colby College Leslie Doss, University of Texas San Antonio Shahpour Dowlatshahi, Fayetteville Technical Community College Joanne M. Doyle, James Madison University Robert Driskill, Ohio State University James Dulgeroff, San Bernardino Valley College

University Yvonne Durham, Western Washington University Debra Sabatini Dwyer, State University of New York, Stony Brook Gary Dymski, University of Southern California David Eaton, Murray State University Jay Egger, Towson State University Erwin Ehrhardt, University of Cincinnati Ann Eike, University of Kentucky Eugene Elander, Plymouth State University Ronald D. Elkins, Central Washington University Tisha Emerson, Baylor University Michael Enz, Western New England College Erwin Erhardt III, University of Cincinnati William Even, Miami University Ali Faegh, Houston Community College Noel J. J. Farley, Bryn Mawr College Mosin Farminesh, Temple University Dan Feaster, Miami University of Ohio Susan Feiner, Virginia Commonwealth University Getachew Felleke, Albright College Lois Fenske, South Puget Sound Community College Karen Fitzner, DePaul University William Field, DePauw University Deborah Figart, Richard Stockton College Barbara Fischer, Cardinal Stritch University Mary Flannery, Santa Clara University Bill Foeller, State University of New York, Fredonia Fred Foldvary, Santa Clara University Roger Nils Folsom, San Jose State University Mathew Forstater, University of Missouri-Kansas City Kevin Foster, The City College of New Richard Fowles, University of Utah Sean Fraley, College of Mount Saint Ioseph Johanna Francis, Fordham University Roger Frantz, San Diego State University Mark Frascatore, Clarkson University James Frederick, UNC at Pembroke Amanda Freeman, Kansas State University Morris Frommer, Owens Community Brandon Fuller, University of Montana David Fuller, University of Iowa Mark Funk, University of Arkansas, Little Rock

Kevin Duncan, Colorado State

Alejandro Gallegos, Winona State University

Craig Gallet, California State University, Sacramento

N. Galloro, Chabot College Bill Galose, Drake University William Ganley, Buffalo State, SUNY Martin A. Garrett, Jr., College of William and Mary

Tom Gausman, Northern Illinois University

Richard Gearhart, California State University, Bakersfield

Shirley J. Gedeon, University of Vermont Jeff Gerlach, Sungkyunkwan Graduate School of Business

Lisa Giddings, University of Wisconsin, La Crosse

Gary Gigliotti, Rutgers University Lynn Gillette, Spalding University Donna Ginther, University of Kansas James N. Giordano, Villanova University

Amy Glass, Texas A&M University Sarah L. Glavin, Boston College Roy Gobin, Loyola University, Chicago Bill Godair, Landmark College Bill Goffe, University of Mississippi Devra Golbe, Hunter College Roger Goldberg, Ohio Northern University

Joshua Goodman, New York University Ophelia Goma, DePauw University John Gonzales, University of San Francisco

David Gordon, Illinois Valley College Richard Gosselin, Houston Community College

Eugene Gotwalt, Sweet Briar College John W. Graham, Rutgers University Douglas Greenley, Morehead State University

Thomas A. Gresik, University of Notre Dame

Lisa M. Grobar, California State University, Long Beach

Wayne A. Grove, Le Moyne College Daryl Gruver, Mount Vernon Nazarene University

Osman Gulseven, North Carolina State University

Mike Gumpper, Millersville University Benjamin Gutierrez, Indiana University, Bloomington

A. R. Gutowsky, California State University, Sacramento

Anthony Gyapong, Penn State University, Abington

David R. Hakes, University of Missouri, St. Louis

Bradley Hansen, University of Mary Washington

Stephen Happel, Arizona State University

Mehdi Haririan, Bloomsburg University of Pennsylvania

David Harris, Benedictine College David Harris, San Diego State University James Hartley, Mount Holyoke College Bruce Hartman, California Maritime Academy of California State University

Mitchell Harwitz, University at Buffalo, The State University of New York Dewey Heinsma, Mt. San Jacinto College Sara Helms, University of Alabama, Birmingham

Wayne Hickenbottom, University of Texas at Austin

Brian Hill, Salisbury University David Hoaas, Centenary College Arleen Hoag, Owens Community College

Carol Hogan, University of Michigan, Dearborn

Harry Holzer, Michigan State University Ward Hooker, Orangeburg-Calhoun Technical College

Bobbie Horn, University of Tulsa John Horowitz, Ball State University Ali Faegh, Houston Community College Daniel Horton, Cleveland State University

Ying Huang, Manhattan College Janet Hunt, University of Georgia E. Bruce Hutchinson, University of Tennessee, Chattanooga

Creed Hyatt, Lehigh Carbon Community College

Ana Ichim, Louisiana State University Aaron Iffland, Rocky Mountain College Fred Inaba, Washington State University Richard Inman, Boston College Aaron Jackson, Bentley College Brian Jacobsen, Wisconsin Lutheran College

Rus Janis, University of Massachusetts Jonatan Jelen, The City College of New York

Eric Jensen, The College of William & Mary

Aaron Johnson, Missouri State University

Donn Johnson, Quinnipiac University Paul Johnson, University of Alaska, Anchorage

Shirley Johnson, Vassar College Farhoud Kafi, Babson College R. Kallen, Roosevelt University Arthur E. Kartman, San Diego State University

Hirshel Kasper, Oberlin College Brett Katzman, Kennesaw State University Bruce Kaufman, Georgia State University

Dennis Kaufman, University of Wisconsin, Parkside Pavel Kapinos, Carleton College Russell Kashian, University of

Wisconsin, Whitewater

Amoz Kats, Virginia Technical University David Kaun, University of California, Santa Cruz

Brett Katzman, Kennesaw State University

Fred Keast, Portland State University Stephanie Kelton, University of Missouri, Kansas City

Deborah Kelly, Palomar College Erasmus Kersting, Texas A&M University Randall Kesselring, Arkansas State University

Alan Kessler, Providence College Dominique Khactu, The University of North Dakota

Gary Kikuchi, University of Hawaii, Manoa

Hwagyun Kim, State University of New York, Buffalo

Keon-Ho Kim, University of Utah Kil-Joong Kim, Austin Peay State University

Sang W. Kim, Hood College Phillip King, San Francisco State University Barbara Kneeshaw, Wayne County

Community College Inderjit Kohli, Santa Clara University Heather Kohls, Marquette University Janet Koscianski, Shippensburg University

Vani Kotcherlakota, University of Nebraska, Kearney

Barry Kotlove, Edmonds Community College

Kate Krause, University of New Mexico David Kraybill, University of Georgia David Kroeker, Tabor College Stephan Kroll, California State University, Sacramento

Joseph Kubec, Park University Jacob Kurien, Helzberg School of Management

Rosung Kwak, University of Texas at Austin

Sally Kwak, University of Hawaii-Manoa Tim Kwock, University of Hawaii West Oahu

Steven Kyle, Cornell University Anil K. Lal, Pittsburg State University Melissa Lam, Wellesley College David Lang, California State University, Sacramento

Gary Langer, Roosevelt University Anthony Laramie, Merrimack College Leonard Lardaro, University of Rhode Island Ross LaRoe, Denison University Michael Lawlor, Wake Forest University Pareena Lawrence, University of Minnesota, Morris Daniel Lawson, Drew University Mary Rose Leacy, Wagner College Margaret D. Ledyard, University of Texas, Austin Jim Lee, Fort Hays State University Judy Lee, Leeward Community College Sang H. Lee, Southeastern Louisiana University Sangjoon Lee, Alfred University Don Leet, California State University, Fresno Robert J. Lemke, Lake Forest College David Lehmkuhl, Lakeland College Gary Lemon, DePauw University Alan Leonard, Wilson Technical Community College Mary Lesser, Iona College Ding Li, Northern State University Zhe Li, Stony Brook University Larry Lichtenstein, Canisius College Benjamin Liebman, Saint Joseph's University Jesse Liebman, Kennesaw State University George Lieu, Tuskegee University Stephen E. Lile, Western Kentucky University Jane Lillydahl, University of Colorado at Boulder Tony Lima, California State University, East Bay Melissa Lind, University of Texas, Arlington Al Link, University of North Carolina Greensboro Charles R. Link, University of Delaware Robert Litro, U.S. Air Force Academy Samuel Liu, West Valley College Jeffrey Livingston, Bentley College Ming Chien Lo, St. Cloud State University Burl F. Long, University of Florida Alina Luca, Drexel University Adrienne Lucas, Wellesley College Nancy Lutz, Virginia Technical University Kristina Lybecker, Colorado College Gerald Lynch, Purdue University Karla Lynch, University of North Texas Ann E. Lyon, University of Alaska, Anchorage Bruce Madariaga, Montgomery College Michael Magura, University of Toledo Basel Mansour, New Jersey City

University

Marvin S. Margolis, Millersville

University of Pennsylvania

Tim Mason, Eastern Illinois University

Don Mathews, Coastal Georgia Community College Don Maxwell, Central State University Nan Maxwell, California State University at Hayward Roberto Mazzoleni, Hofstra University Cynthia S. McCarty, Jacksonville State University J. Harold McClure, Jr., Villanova University Patrick McEwan, Wellesley College Ronnie McGinness, University of Mississippi Todd McFall, Wake Forest University Rick McIntyre, University of Rhode Island James J. McLain, University of New Orleans Dawn McLaren, Mesa Community College B. Starr McMullen, Oregon State University K. Mehtaboin, College of St. Rose Martin Melkonian, Hofstra University Alice Melkumian, Western Illinois University William Mertens, University of Colorado, Boulder Randy Methenitis, Richland College Art Meyer, Lincoln Land Community College Carrie Meyer, George Mason University Meghan Millea, Mississippi State University Jenny Minier, University of Miamilda Mirzaie, The Ohio State University David Mitchell, Missouri State University Bijan Moeinian, Osceola Campus Robert Mohr, University of New Hampshire Shahruz Mohtadi, Suffolk University Amyaz Moledina, College of Wooster Gary Mongiovi, St. John's University Terry D. Monson, Michigan Technological University Barbara A. Moore, University of Central Florida Joe L. Moore, Arkansas Technical University Myra Moore, University of Georgia Robert Moore, Occidental College Norma C. Morgan, Curry College W. Douglas Morgan, University of California, Santa Barbara David Murphy, Boston College John Murphy, North Shore Community College, Massachusetts Ellen Mutari, Richard Stockton College of New Jersey Steven C. Myers, University of Akron Veena Nayak, University at Buffalo, The State University of New York

College Doug Nelson, Spokane Community College Randy Nelson, Colby College David Nickerson, University of British Columbia Sung No, Southern University and A&M College Rachel Nugent, Pacific Lutheran University Akorlie A. Nyatepe-Coo, University of Wisconsin LaCrosse Norman P. Obst, Michigan State University William C. O'Connor, Western Montana College Constantin Ogloblin, Georgia Southern University David O'Hara, Metropolitan State University Albert Okunade, University of Memphis Ronald Olive, University of Massachusetts, Lowell Martha L. Olney, University of California, Berkelev Kent Olson, Oklahoma State University Jaime Ortiz, Florida Atlantic University Theresa Osborne, Hunter College Donald J. Oswald, California State University, Bakersfield Mete Ozcan, Brooklyn College Alexandre Padilla, Metropolitan State College of Denver Aaron Pankratz, Fresno City College Niki Papadopoulou, University of Cyprus Walter Park, American University Carl Parker, Fort Hays State University Spiro Patton, Rasmussen College Andrew Pearlman, Bard College Charlie Pearson, Southern Maine Community College Richard Peck, University of Illinois at Don Peppard, Connecticut College Elizabeth Perry, Randolph College Nathan Perry, University of Utah Joe Petry, University of Illinois-Urbana-Champaign Joseph A. Petry, University of Illinois Mary Ann Pevas, Winona State University Chris Phillips, Somerset Community College Jeff Phillips, Morrisville Community College Frankie Pircher, University of Missouri, Kansas City Tony Pizelo, Spokane Community College Dennis Placone, Clemson University Mike Pogodzinski, San Jose State University

Ron Necoechea, Robert Wesleyan

David J. St. Clair, California State

Linnea Polgreen, University of Iowa Elizabeth Porter, University of North Bob Potter, University of Central Florida Ed Price, Oklahoma State University Abe Qastin, Lakeland College Kevin Quinn, St. Norbert College Sarah Quintanar, University of Arkansas at Little Rock Ramkishen S. Rajan, George Mason University James Rakowski, University of Notre Dame Amy Ramirez-Gay, Eastern Michigan University Paul Rappoport, Temple University Artatrana Ratha, St. Cloud State University Michael Rendich, Westchester Community College Lynn Rittenoure, University of Tulsa Travis Roach, Texas Tech University Brian Roberson, Miami University Michael Robinson, Mount Holyoke College Juliette Roddy, University of Michigan, Dearborn Michael Rolleigh, University of Minnesota Belinda Roman, Palo Alto College S. Scanlon Romer, Delta College Brian Rosario, University of California, Paul Roscelli, Canada College David C. Rose, University of Missouri-St. Louis Greg Rose, Sacramento City College Richard Rosenberg, Pennsylvania State University Robert Rosenman, Washington State University Robert Rosenthal, Stonehill College Howard Ross, Baruch College Paul Rothstein, Washington University Charles Roussel, Louisiana State University Jeff Rubin, Rutgers University Mark Rush, University of Florida Dereka Rushbrook, Ripon College Jerard Russo, University of Hawaii Luz A. Saavedra, University of St. Thomas William Samuelson, Boston University School of Management Allen Sanderson, University of Chicago David Saner, Springfield College – Benedictine University Ahmad Saranjam, Bridgewater State College David L. Schaffer, Haverford College

Eric Schansberg, Indiana

University - Southeast

Robert Schenk, Saint Joseph's College Ramon Schreffler, Houston Community College System (retired) Adina Schwartz, Lakeland College Jerry Schwartz, Broward Community College Amy Scott, DeSales University Gary Sellers, University of Akron Atindra Sen, Miami University Chad Settle, University of Tulsa Jean Shackleford, Bucknell University Ronald Shadbegian, University of Massachusetts, Dartmouth Linda Shaffer, California State University, Dennis Shannon, Southwestern Illinois College Stephen L. Shapiro, University of North Florida Paul Shea, University of Oregon Geoff Shepherd, University of Massachusetts Amherst Bih-Hay Sheu, University of Texas at David Shideler, Murray State University Alden Shiers, California Polytechnic State University Gerald Shilling, Eastfield College Dongsoo Shin, Santa Clara University Elias Shukralla, St. Louis Community College, Meramec Anne Shugars, Harford Community College Daniel Sichel, Wellesley College Richard Sicotte, University of Vermont William Simeone, Providence College Scott Simkins, North Carolina Agricultural and Technical State University Larry Singell, University of Oregon Priyanka Singh, University of Texas, Sue Skeath, Wellesley College Edward Skelton, Southern Methodist University Ken Kenneth Slaysman, York College of Pennsylvania John Smith, New York University Paula Smith, Central State University, Oklahoma Donald Snyder, Utah State University Marcia Snyder, College of Charleston David Sobiechowski, Wayne State University John Solow, University of Iowa Angela Sparkman, Itawamba Community College Martin Spechler, Indiana University David Spigelman, University of Miami Arun Srinivasa, Indiana University,

Southeast

University at Hayward Sarah Stafford, College of William & Richard Stahl, Louisiana State University Rebecca Stein, University of Pennsylvania Mary Stevenson, University of Massachusetts, Boston Susan Stojanovic, Washington University, St. Louis Courtenay Stone, Ball State University Ernst W. Stromsdorfer, Washington State University Edward Stuart, Northeastern Illinois University Chris Stufflebean, Southwestern Oklahoma State University Chuck Stull, Kalamazoo College Kenneth Slaysman, York College of Pennsylvania Della Sue, Marist College Abdulhamid Sukar, Cameron University Christopher Surfield, Saginaw Valley State University Rodney B. Swanson, University of California, Los Angeles James Swofford, University of Alabama Bernica Tackett, Pulaski Technical Michael Taussig, Rutgers University Samia Tavares, Rochester Institute of Technology Timothy Taylor, Stanford University William Taylor, New Mexico Highlands University Sister Beth Anne Tercek, SND, Notre Dame College of Ohio Henry Terrell, University of Maryland Jennifer Thacher, University of New Donna Thompson, Brookdale Community College Robert Tokle, Idaho State University David Tolman, Boise State University Susanne Toney, Hampton University Karen M. Travis, Pacific Lutheran University Jack Trierweler, Northern State University Brian M. Trinque, University of Texas at HuiKuan Tseng, University of North Carolina at Charlotte Boone Turchi, University of North Carolina Kristin Van Gaasbeck, California State University, Sacramento Amy Vander Laan, Hastings College Ann Velenchik, Wellesley College Lawrence Waldman, University of New

Mexico

XXX Preface

Chris Waller, Indiana University, Bloomington

William Walsh, University of St. Thomas Chunbei Wang, University of St. Thomas John Watkins, Westminster Janice Weaver, Drake University

Bruce Webb, Gordon College Ross Weiner, The City College of New

Elaine Wendt, Milwaukee Area Technical College

Walter Wessels, North Carolina State University

Christopher Westley, Jacksonville State University

Joan Whalen-Ayyappan, DeVry Institute of Technology

Robert Whaples, Wake Forest University Leonard A. White, University of

Alex Wilson, Rhode Island College Wayne Winegarden, Marymount University

Jennifer Wissink, Cornell University Arthur Woolf, University of Vermont Jadrian Wooten, Penn State University Paula Worthington, Northwestern University

Linus Yamane, Pitzer College Bill Yang, Georgia Southern University Ben Young, University of Missouri, Kansas City

Darrel Young, University of Texas Michael Youngblood, Rock Valley College

Jay Zagorsky, Boston University Alexander Zampieron, Bentley College Sourushe Zandvakili, University of Cincinnati

Walter J. Zeiler, University of Michigan Abera Zeyege, Ball State University James Ziliak, Indiana University, Bloomington

Jason Zimmerman, South Dakota State University

We welcome comments about the 13th edition. Please write to us care of David Alexander, Executive Editor, Pearson, 501 Boylston Street, 8th floor, Boston, MA 02116.

Karl E. Case

Ray C. Fair

Sharon M. Oster

The Scope and Method of Economics



The study of economics should begin with a sense of wonder. Pause for a moment and consider a typical day in your life. It might start with a bagel made in a local bakery with flour produced in Minnesota from wheat grown in Kansas. After class you drive with a friend on an interstate highway that is part of a system that took 20 years and billions of dollars to build. You stop for gasoline refined in Louisiana from Saudi Arabian crude oil. Later, you log onto the Web with a laptop assembled in Indonesia from parts made in China and Skype with your brother in Mexico City. You use or consume tens of thousands of things in a day. Someone organized men and women and materials to produce and distribute these things. Thousands of decisions went into their completion, and somehow they got to you.

In the United States, more than 160 million people—over half the total population—work at hundreds of thousands of different jobs producing more than \$18 trillion worth of goods and services every year. Some cannot find work; some choose not to work. The United States imports more than \$300 billion worth of automobiles and parts and more than \$350 billion worth of petroleum and petroleum products each year; it exports around \$140 billion worth of agricultural products, including food. In the modern economy, consumers' choices include products made all over the globe.

Economics is the study of how individuals and societies choose to use the scarce resources that nature and previous generations have provided. The key word in this definition is *choose*. Economics is a behavioral, or social, science. In large measure, it is the study of how people make choices. The choices that people make, when added up, translate into societal choices.

The purpose of this chapter and the next is to elaborate on this definition and to introduce the subject matter of economics. What is produced? How is it produced? Who gets it? Why? Is the result good or bad? Can it be improved?

1

CHAPTER OUTLINE AND LEARNING OBJECTIVES

1.1 Why Study Economics? p. 2

Identify three key reasons to study economics. Think of an example from your life in which understanding opportunity costs or the principle of efficient markets could make a difference in your decision making.

1.2 The Scope of Economics p. 5

Describe microeconomics, macroeconomics, and the diverse fields of economics.

1.3 The Method of Economics p. 8

Think about an example of bad causal inference leading to erroneous decision making. Identify the four main goals of economic policy.

1.4 An Invitation p. 12

Begin to get a sense of the many ways economics touches one's life.

1.5 Economic Skills and Economics as a Career p. 12

Describe economics as a career and the key skills you can learn from studying economics.

Appendix: How to Read and Understand Graphs p. 15

Understand how data can be graphically represented.

economics The study of how individuals and societies choose to use the scarce resources that nature and previous generations have provided.

1.1 LEARNING OBJECTIVE

Identify three key reasons to study economics. Think of an example from your life in which understanding opportunity costs or the principle of efficient markets could make a difference in your decision making.

opportunity cost The best alternative that we forgo, or give up, when we make a choice or a decision.

scarce Limited.

marginalism The process of analyzing the additional or incremental costs or benefits arising from a choice or decision.

Why Study Economics?

There are three main reasons to study economics: to learn a way of thinking, to understand society, and to be an informed citizen.

To Learn a Way of Thinking MyLab Economics Concept Check

Probably the most important reason for studying economics is to learn a way of thinking. Economics has three fundamental concepts that, once absorbed, can change the way you look at everyday choices: opportunity cost, marginalism, and the working of efficient markets.

Opportunity Cost What happens in an economy is the outcome of thousands of individual decisions. People must decide how to divide their incomes among all the goods and services available in the marketplace. They must decide whether to work, whether to go to school, and how much to save. Businesses must decide what to produce, how much to produce, how much to charge, and where to locate. Economic analysis provides a structured way of thinking about these types of decisions.

Nearly all decisions involve trade-offs. A key concept that recurs in analyzing the decisionmaking process is the notion of opportunity cost. The full "cost" of making a specific choice includes what we give up by not making the best alternative choice. The best alternative that we forgo, or give up, when we make a choice or a decision is called the **opportunity cost** of that decision.

When asked how much a movie costs, most people cite the ticket price. For an economist, this is only part of the answer: to see a movie takes not only a ticket but also time. The opportunity cost of going to a movie is the value of the other things you could have done with the same money and time. If you decide to take time off from work, the opportunity cost of your leisure is the pay that you would have earned had you worked. Part of the cost of a college education is the income you could have earned by working full time instead of going to school.

Opportunity costs arise because resources are scarce. Scarce simply means limited. Consider one of our most important resources—time. There are only 24 hours in a day, and we must live our lives under this constraint. A farmer in rural Brazil must decide whether it is better to continue to farm or to go to the city and look for a job. A hockey player at the University of Vermont must decide whether to play on the varsity team or spend more time studying. In the Economics in Practice box on page 3, we use the idea of opportunity cost to help explain how rainfall in India affects math scores of rural children. As you will see, opportunity cost is a powerful idea.

Marginalism A second key concept used in analyzing choices is the notion of marginalism. In weighing the costs and benefits of a decision, it is important to weigh only the costs and benefits that arise from the decision. Suppose, for example, that you live in New Orleans and that you are weighing the costs and benefits of visiting your mother in Iowa. If business required that you travel to Kansas City anyway, the cost of visiting Mom would be only the additional, or marginal, time and money cost of getting to Iowa from Kansas City.

There are numerous examples in which the concept of marginal cost is useful. For an airplane that is about to take off with empty seats, the marginal cost of an extra passenger is essentially zero; the total cost of the trip is roughly unchanged by the addition of an extra passenger. Thus, setting aside a few seats to be sold at big discounts through www.priceline.com or other Web sites can be profitable even if the fare for those seats is far below the average cost per seat of making the trip. As long as the airline succeeds in filling seats that would otherwise have been empty, doing so is profitable.

Efficient Markets—No Free Lunch Suppose you are ready to check out at a busy grocery store on the day before a storm and seven checkout registers are open with several people in each line. Which line should you choose? Clearly you should go to the shortest line! But if everyone thinks this way—as is likely—all the lines will be equally long as people move around. Economists often loosely refer to "good deals" or risk-free ventures as profit opportunities. Using the term loosely, a profit opportunity exists at the checkout lines when one line is shorter than the others. In general, such profit opportunities are rare. At any time, many people are searching for them; as a consequence, few exist. Markets like this, where any profit opportunities are eliminated almost

ECONOMICS IN PRACTICE

Rainfall and Schooling in India

As we indicated in the text, the idea of opportunity cost is one of the fundamental concepts in economics. When we look at the choices people make in the area of employment and education, the role of opportunity cost is especially large. Recent work looking at the effect of rainfall on children's education in India highlights the role that opportunity cost can play.¹

Much of India is still rural and dependent on agriculture. Most adults, both male and female, are engaged in agriculture, and in most families the children also play a role in agricultural production. Irrigation is uncommon, especially in the poorer areas of India, and as a result agricultural production is highly dependent on rainfall. When rains are unusually plentiful, not only are harvests larger, but the gains from having people work the land increase. In a drought there is very little a farm worker can do to increase yields, and there is little produce to harvest. It follows then that when rains are unusually plentiful in an area, the opportunity cost of having someone out of the labor force increases.

Think for a moment about families with children, choosing between sending them to school, which would make them more productive in their later life, or sending them to the fields to help with the current harvest. The opportunity cost of sending your children to school is the loss in current agricultural output. If there have been ample rains, that opportunity cost is high. In a drought, the cost is low.

It follows from this opportunity cost differential that one would expect fewer children at school when the rains have been plentiful in rural India than in a drought. This is precisely what Shah and Steinberg find. Using data from more than 2 million children ages 5-16 across rural India, these economists find that an unusually high rainfall reduces school



enrollments by a significant amount. And, unsurprisingly, these children end up with significantly lower math scores on tests administered by the state. You should be able to see the power of the concept of opportunity cost. In this example, it allows us to see the effect of rainfall on rural math scores.

CRITICAL THINKING

1. For urban children in India, work opportunities are few. What would you expect to see happen to the urban-rural gap in test scores in high rainfall periods?

¹Manisha Shah and Bryce Millett Steinberg, "Drought of Opportunities: Contemporaneous and Long Term Impacts of Rainfall Shocks on Human Capital" Journal of Political Economy, April 2017, 527-561.

instantaneously, are said to be efficient markets. (We discuss markets, the institutions through which buyers and sellers interact and engage in exchange, in detail in Chapter 2.)

The common way of expressing the efficient markets concept is "there's no such thing as a free lunch." How should you react when a stockbroker calls with a hot tip on the stock market? With skepticism. Thousands of individuals each day are looking for hot tips in the market. If a particular tip about a stock is valid, there will be an immediate rush to buy the stock, which will quickly drive up its price. This view that very few profit opportunities exist can, of course, be carried too far. There is a story about two people walking along, one an economist and one not. The non-economist sees a \$20 bill on the sidewalk and says, "There's a \$20 bill on the sidewalk." The economist replies, "That is not possible. If there were, somebody would already have picked it up."

There are clearly times when profit opportunities exist. Someone has to be first to get the news, and some people have quicker insights than others. Nevertheless, news travels fast, and there are thousands of people with quick insights. The general view that large profit opportunities are rare is close to the mark and is powerful in helping to guide decision making. The Economics in Practice box on page 4 describes the way in which learning this way of thinking can pay off in labor market outcomes.

efficient market A market in which profit opportunities are eliminated almost instantaneously.

ECONOMICS IN PRACTICE

Majoring in Economics Makes You Less Vulnerable to a Recession!

It is well known that a college education, on average, increases one's income. Economists estimate that over one's lifetime, a college degree holder will earn on average almost 70% more than someone with only a high school degree. Part of the returns to a college education come from higher wages and part from being less likely to suffer long spells of unemployment. It is perhaps less well known that both wage and unemployment effects also vary considerably with the majors of college graduates. Economics is, along with engineering, one of the majors with the highest wage premia.

Recent work has shown yet another advantage of the economics major: It helps to protect graduates from the long-term effects of graduating in a recession. As Lisa Kahn found in some of her earlier work, graduating in a recession (a period of high unemployment and low economic growth) has long-term negative effects on one's career. One's first job under these circumstances tends to be worse than otherwise, and this bad placement affects the next few job opportunities and hence one's lifetime earnings. But Kahn's recent work suggests that the extent of this long-term recession handicap varies considerably with one's major. Majors like economics are less hurt by graduating in a recession than sociology or journalism, for example. Learning to think like an economist not only generates a higher wage but provides insurance against volatility in the economy!



CRITICAL THINKING

1. Why does a recent graduate's first job matter for his or her long-term earnings, even if he or she only stays at that job for three years?

¹Joseph Altonji, Lisa Kahn, Jamin Speer, "Cashier or Consultant? Entry Labor Market Conditions, Field of Study and Career Success." Journal of Labor Economics, 2016, (34) S361-S401.

To Understand Society MyLab Economics Concept Check

Another reason for studying economics is to understand society better. Past and present economic decisions have an enormous influence on the character of life in a society. The current state of the physical environment, the level of material well-being, and the nature and number of jobs are all products of the economic system.

At no time has the impact of economic change on a society been more evident than in England during the late eighteenth and early nineteenth centuries, a period that we now call the Industrial Revolution. Increases in the productivity of agriculture, new manufacturing technologies, and development of more efficient forms of transportation led to a massive movement of the British population from the countryside to the city. At the beginning of the eighteenth century, approximately 2 out of 3 people in Great Britain worked in agriculture. By 1812, only 1 in 3 remained in agriculture; by 1900, the figure was fewer than 1 in 10. People jammed into overcrowded cities and worked long hours in factories. England had changed completely in two centuries—a period that in the run of history was nothing more than a blink of an eye.

The discipline of economics began to take shape during this period. Social critics and philosophers looked around and knew that their philosophies must expand to accommodate the changes. Adam Smith's Wealth of Nations appeared in 1776. It was followed by the writings of David Ricardo, Karl Marx, Thomas Malthus, and others. Each tried to make sense out of what was happening. Who was building the factories? Why? What determined the level of wages paid to workers or the price of food? What would happen in the future, and what should happen? The people who asked these questions were the first economists.

Societal changes are often driven by economics. Consider the developments in the early years of the World Wide Web. Changes in the ways people communicate with one another and

Industrial Revolution The period in England during the late eighteenth and early nineteenth centuries in which new manufacturing technologies and improved transportation gave rise to the modern factory system and a massive movement of the population from the countryside to the cities.

with the rest of the world, largely created by private enterprise seeking profits, have affected almost every aspect of our lives, from the way we interact with friends and family to the jobs that we have and the way cities and governments are organized.

The study of economics is an essential part of the study of society.

To Be an Informed Citizen MyLab Economics Concept Check

A knowledge of economics is essential to being an informed citizen. Between 2008 and 2013, much of the world struggled with a major recession and slow recovery, leaving millions of people around the world out of work. Understanding what happens in a recession and what the government can and cannot do to help in a recovery is an essential part of being an informed citizen. In the early years of President Trump's administration, the country grappled with questions of immigration, trade policy, and tax structure. An understanding of economics is fundamental to making national policy in all of these areas.

Economics is also essential in understanding a range of other everyday government decisions at the local and federal levels. Why do governments pay for public schools and roads, but not cell phones? The federal government under President Barack Obama moved toward universal health care for U.S. citizens, while President Trump moved to limit the Affordable Care Act. What are the pros and cons of these policies? In some states, scalping tickets to a ball game is illegal. Is this a good policy or not? Every day, across the globe, people engage in political decision making around questions like these, questions that depend on an understanding of economics.

To be an informed citizen requires a basic understanding of economics.

The Scope of Economics

Most students taking economics for the first time are surprised by the breadth of what they study. Some think that economics will teach them about the stock market or what to do with their money. Others think that economics deals exclusively with problems such as inflation and unemployment. In fact, it deals with all those subjects, but they are pieces of a much larger puzzle. Economists use their tools to study a wide range of topics.

The easiest way to get a feel for the breadth and depth of what you will be studying is to explore briefly the way economics is organized. First, there are two major divisions of economics: microeconomics and macroeconomics.

Microeconomics and Macroeconomics MyLab Economics Concept Check

Microeconomics deals with the functioning of individual industries and the behavior of individual economic decision-making units: firms and households. Firms' choices about what to produce and how much to charge and households' choices about what and how much to buy help to explain why the economy produces the goods and services it does.

Another big question addressed by microeconomics is who gets the goods and services that are produced. Understanding the forces that determine the distribution of output is the province of microeconomics. Microeconomics helps us to understand how resources are distributed among households. Recent research has shown an increase in income inequality in the United States. Why has this occurred? What determines who is rich and who is poor?

Macroeconomics looks at the economy as a whole. Instead of trying to understand what determines the output of a single firm or industry or what the consumption patterns are of a single household or group of households, macroeconomics examines the factors that determine national output, or national product. Microeconomics is concerned with household income; macroeconomics deals with national income.

1.2 LEARNING OBJECTIVE

Describe microeconomics, macroeconomics, and the diverse fields of economics.

microeconomics The branch of economics that examines the functioning of individual industries and the behavior of individual decision-making units-that is, firms and households.

macroeconomics The branch of economics that examines the economic behavior of aggregates-income, employment, output, and so on-on a national scale.

Whereas microeconomics focuses on individual product prices and relative prices, macroeconomics looks at the overall price level and how quickly (or slowly) it is rising (or falling). Microeconomics questions how many people will be hired (or fired) this year in a particular industry or in a certain geographic area and focuses on the factors that determine how much labor a firm or an industry will hire. Macroeconomics deals with aggregate employment and unemployment: how many jobs exist in the economy as a whole and how many people who are willing to work are not able to find work.

To summarize:

Microeconomics looks at the individual unit—the household, the firm, the industry. It sees and examines the "trees." Macroeconomics looks at the whole, the aggregate. It sees and analyzes the "forest."

ECONOMICS IN PRACTICE

iPod and the World

It is impossible to understand the workings of an economy without first understanding the ways in which economies are connected across borders. The United States was importing goods and services at a rate of more than \$2.8 trillion per year in 2014 and was exporting at a rate of more than \$2.3 trillion per year.

For literally hundreds of years, the virtues of free trade have been the subject of heated debate. Opponents have argued that buying foreign-produced goods costs Americans jobs and hurts U.S. producers. Proponents argue that there are gains from trade—that all countries can gain from specializing in the production of the goods and services they produce best.

In the modern world, it is not always easy to track where products are made. A sticker that says "Made in China" can often be misleading. Recent studies of two iconic U.S. products, the iPod and the Barbie doll, make this complexity clear.

The Barbie doll is one of Mattel's best and longest-selling products. The Barbie was designed in the United States. It is made of plastic fashioned in Taiwan, which came originally from the Mideast in the form of petroleum. Barbie's hair comes from Japan, while the cloth for her clothes mostly comes from China. Most of the assembly of the Barbie is also done in China, using, as we see, pieces from across the globe. A doll that sells for \$10 in the United States carries an export value when leaving Hong Kong of \$2, of which only 35 cents is for Chinese labor, with most of the rest covering transportation and raw materials. Because the Barbie comes to the United States from assembly in China and transport from Hong Kong, some would count it as being produced in China. Yet, for this Barbie, \$8 of its retail value of \$10 is captured by the United States!

The iPod is similar. A recent study by three economists, Greg Linden, Kenneth Kraemer, and Jason Dedrick, found that once one includes Apple's payment for its intellectual property, distribution costs, and production costs for some components, almost 80 percent of the retail price of the iPod



is captured by the United States.² Moreover, for some of the other parts of the iPod, it is not easy to tell exactly where they are produced. The hard drive, a relatively expensive component, was produced in Japan by Toshiba, but some of the components of that hard drive were actually produced elsewhere in Asia. Indeed, for the iPod, which is composed of many small parts, it is almost impossible to accurately tell exactly where each piece was produced without pulling it apart.

So, next time you see a label saying "Made in China," keep in mind that from an economics point of view, one often has to dig a little deeper to see what is really going on.

CRITICAL THINKING

1. What do you think accounts for where components of the iPod and Barbie are made?

¹ For a discussion of the Barbie see Robert Feenstra, "Integration of Trade and Disintegration of Production in the Global Economy," Journal of Economic Perspectives, Fall 1998: 31-50.

² Greg Linden, Kenneth Kraemer, and Jason Dedrick, "Who Profits from Innovation in Global Value Chains?" Industrial and Corporate Change, 2010: 81-116.

TARLE 11	Examples of	Microeconomic	and Macroecon	omic Concerns
IADLL I.I	LAGIIIPIES OI	WIICHOECOHOITHE	allu iviacioecoii	Office Concerns

Division of Economics	Production	Prices	Income	Employment
Microeconomics	Production/output in individual industries and businesses How much steel How much office space How many cars	Prices of individual goods and services Price of medical care Price of gasoline Food prices Apartment rents	Distribution of income and wealth Wages in the auto industry Minimum wage Executive salaries Poverty	Employment by individual businesses and industries Jobs in the steel industry Number of employees in a firm Number of accountants
Macroeconomics	National production/output Total industrial output Gross domestic product Growth of output	Aggregate price level Consumer prices Producer prices Rate of inflation	National income Total wages and salaries Total corporate profits	Employment and unemployment in the economy Total number of jobs Unemployment rate

Table 1.1 summarizes these divisions of economics and some of the subjects with which they are concerned.

The Diverse Fields of Economics MyLab Economics Concept Check

Individual economists focus their research and study in many different areas. The subfields of economics are listed in Table 1.2 along with a sample research or policy question that an economist in this subfield might study.

TABLE 1.2 The Fields of Economics				
Behavioral economics	Do aggregate household savings increase when we automatically enroll people in savings programs and let them opt out as opposed to requiring them to sign up?			
Comparative economic systems	How does the resource allocation process differ in market versus command and control systems?			
Econometrics	What inferences can we make based on conditional moment inequalities?			
Economic development	Does increasing employment opportunities for girls in developing nations increase their educational achievement?			
Economic history	How did the growth of railroads and improvement in transportation more generally change the U.S. banking systems in the nineteenth century?			
Environmental economics	What effect would a tax on carbon have on emissions? Is a tax better or worse than rules?			
Finance	Is high frequency trading socially beneficial?			
Health economics	Do co-pays by patients change the choice and use of medicines by insured patients?			
The history of economic thought	How did Aristotle think about just prices?			
Industrial organization	How do we explain price wars in the airline industry?			
International economics	What are the benefits and costs of free trade? Does concern about the environment change our views of free trade?			
Labor economics	Will increasing the minimum wage decrease employment opportunities?			
Law and economics	Does the current U.S. patent law increase or decrease the rate of innovation?			
Public economics	Why is corruption more widespread in some countries than in others?			
Urban and regional economics	Do enterprise zones improve employment opportunities in central cities?			

1.3 LEARNING OBJECTIVE

Think about an example of bad causal inference leading to erroneous decision making. Identify the four main goals of economic policy.

positive economics

An approach to economics that seeks to understand behavior and the operation of systems without making judgments. It describes what exists and how it works.

normative economics

An approach to economics that analyzes outcomes of economic behavior, evaluates them as good or bad, and may prescribe courses of action. Also called *policy economics*.

model A formal statement of a theory, usually a mathematical statement of a presumed relationship between two or more variables.

variable A measure that can change from time to time or from observation to observation.

Ockham's razor The principle that irrelevant detail should be cut away.

The Method of Economics

Economics asks and attempts to answer two kinds of questions: positive and normative. Positive economics attempts to understand behavior and the operation of economic systems without making judgments about whether the outcomes are good or bad. It strives to describe what exists and how it works. What determines the wage rate for unskilled workers? What would happen if the United States substantially lowered the corporate profit tax, as it did in 2018? The answers to such questions are the subject of positive economics.

In contrast, normative economics looks at the outcomes of economic behavior and asks whether they are good or bad and whether they can be made better. Normative economics involves judgments and prescriptions for courses of action. Should the government subsidize or regulate the cost of higher education? Should the United States allow importers to sell foreign-produced goods that compete with U.S.-made products? Should we reduce or eliminate inheritance taxes? Normative economics is often called *policy economics*.

Of course, most normative questions involve positive questions. To know whether the government should take a particular action, we must know first if it can and second what the consequences are likely to be.

Theories and Models MyLab Economics Concept Check

In many disciplines, including physics, chemistry, meteorology, political science, and economics, theorists build formal models of behavior. A model is a formal statement of a theory. It is usually a mathematical statement of a presumed relationship between two or more variables.

A variable is a measure that can change from time to time or from observation to observation. Income is a variable—it has different values for different people and different values for the same person at different times. The price of a quart of milk is a variable; it has different values at different stores and at different times. There are countless other examples.

Because all models simplify reality by stripping part of it away, they are abstractions. Critics of economics often point to abstraction as a weakness. Most economists, however, see abstraction as a real strength.

The easiest way to see how abstraction can be helpful is to think of a map. A map is a representation of reality that is simplified and abstract. A city or state appears on a piece of paper as a series of lines and colors. The amount of reality that the mapmaker can strip away before the map loses something essential depends on what the map will be used for. If you want to drive from St. Louis to Phoenix, you need to know only the major interstate highways and roads. However, to travel around Phoenix, you may need to see every street and alley.

Like maps, economic models are abstractions that strip away detail to expose only those aspects of behavior that are important to the question being asked. The principle that irrelevant detail should be cut away is called the principle of Ockham's razor, named after the 14thcentury philosopher William of Ockham.

Be careful: Although abstraction is a powerful tool for exposing and analyzing specific aspects of behavior, it is possible to oversimplify. Economic models often strip away a good deal of social and political reality to get at underlying concepts. When an economic theory is used to help formulate actual government or institutional policy, political and social reality must often be reintroduced if the policy is to have a chance of working.

The appropriate amount of simplification and abstraction depends on the use to which the model will be put. To return to the map example: You do not want to walk around San Francisco with a map made for drivers—there are too many very steep hills.

All Else Equal It is usually true that whatever you want to explain with a model depends on more than one factor. Suppose, for example, that you want to explain the total number of miles driven by automobile owners in the United States. Many things might affect total miles driven. More or fewer people may be driving. This number, in turn, can be affected by changes in the driving age, by population growth, or by changes in state laws. Other factors might include the price of gasoline, the household's income, the number and age of children in the household, the distance from home to work, the location of shopping facilities, and the availability and quality of public transport. When any of these variables change, the members of the household may

drive more or less. If changes in any of these variables affect large numbers of households across the country, the total number of miles driven will change.

Very often we need to isolate or separate these effects. For example, suppose we want to know the impact on driving of a higher tax on gasoline. This increased tax would raise the price of gasoline at the pump, and this could reduce driving.

To isolate the impact of one single factor, we use the device of ceteris paribus, or all else equal. We ask, "What is the impact of a change in gasoline price on driving behavior, ceteris paribus, or assuming that nothing else changes?" If gasoline prices rise by 10 percent, how much less driving will there be, assuming no simultaneous change in anything else—that is, assuming that income, number of children, population, laws, and so on, all remain constant? Using the device of ceteris paribus is one part of the process of abstraction. In formulating economic theory, the concept helps us simplify reality to focus on the relationships that interest us.

Expressing Models in Words, Graphs, and Equations Consider the following statements: Lower airline ticket prices cause people to fly more frequently. Higher gasoline prices cause people to drive less and to buy more fuel-efficient cars. By themselves, these observations are of some interest. But for a firm, government, or an individual to make good decisions, oftentimes they need to know more. How much does driving fall when prices rise? Quantitative analysis is an important part of economics as well. Throughout this book, we will use both graphs and equations to capture the quantitative side of our economic observations and predictions. The appendix to this chapter reviews some graphing techniques.

Cautions and Pitfalls In formulating theories and models, it is especially important to separate causation from correlation.

What Is Really Causal? In much of economics, we are interested in cause and effect. But cause and effect are often difficult to figure out. Recently, many people in the United States have begun to worry about consumption of soda and obesity. Some areas have begun taxing soda, trying to raise the price so that people will drink less of it. Is this working? Answering this question turns out to be hard. Suppose we see that one city raises the tax and at more or less the same time, soda consumption falls. Did the increased tax and price really cause all or most of the change in behavior? Or perhaps the city that voted the soda tax increase is more health conscious than its neighbors and it is that health consciousness that accounts for both the town's decision to raise taxes and its reduction in soda purchases. In this case, raising taxes in the neighboring towns will not necessarily reduce soda consumption. Sorting out causality from correlation is not always easy, particularly when one wants a quantitative answer to a question.

In our everyday lives, we often confuse causality. When two events occur in a sequence, it seems natural to think A caused B. I walked under a ladder and subsequently stubbed my toe. Did the ladder cause my bad luck? Most of us would laugh at this. But everyday we hear stock market analysts make a similar causal jump. "Today the Dow Jones industrial average rose 100 points on heavy trading due to progress in talks between Israel and Syria." How do they know this? Investors respond to many news events on any given day. Figuring out which one, if any, causes the stock market to rise is not easy. The error of inferring causality from two events happening one after the other is called the **post hoc, ergo propter hoc** fallacy ("after this, therefore because of this"). The Economics in Practice box describes a causality confusion in looking at peer effects.

Testing Theories and Models: Empirical Economics In science, a theory is rejected when it fails to explain what is observed or when another theory better explains what is observed. The collection and use of data to test economic theories is called **empirical economics**.

Numerous large data sets are available to facilitate economic research. For example, economists studying the labor market can now test behavioral theories against the actual working experiences of thousands of randomly selected people who have been surveyed continuously since the 1960s. Macroeconomists continuously monitoring and studying the behavior of the national economy at the National Bureau of Economic Research (NBER) analyze thousands of items of data, collected by both government agencies and private companies, over the Internet. Firms like Google, Uber, and Amazon have an enormous amount of data about individual consumers that they analyze with the help of PhD economists to understand consumers' buying behavior and improve the profitability of their businesses. In doing this analysis, economists have learned to be especially careful about causality issues.

ceteris paribus, or all else equal A device used to analyze the relationship between two variables while the values of other variables are held unchanged.

post hoc, ergo propter

hoc Literally, "after this (in time), therefore because of this." A common error made in thinking about causation: If Event A happens before Event B, it is not necessarily true that A caused B.

empirical economics The collection and use of data to test economic theories.